

Name
INGILIC

1st Grade Homework Remote Learning Packet Week 3








Dear Educator,

My signature is proof that I have reviewed my scholar's work and supported him to the best of my ability to complete all assignments.

(Parent Signature)	(Date)


Parents please note that all academic are also available on our website at www.brighterchoice.org under the heading "Remote Learning." All academic packet assignments are mandatory and must be completed by all scholars.



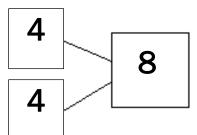
Name	Week 3 Day 1 Date
BCCS-B	RPI Siena Union
Directions:	Answer the question below in a complete sentence.
	What food do you really like to eat?
Teacher Sa	mple: I really like to eat Brussel Sprouts.
I really like	to eat
This time w	rite the entire sentence on your own.
Draw an illus	stration to match your sentence.

Directions: Use the picture to tell a math story.

Teacher Sample:




Write a number bond to match your story.




Write a number sentence to tell the story.

There are _____ sharks.

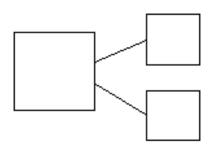
2. Use the picture to tell a math story.



Write a number sentence to tell the story.



Write a number bond to match your story.



There are _____ students.

4


Name ______Week 3 Day 1 Date_____ BCCS-B RPI Siena Union **Directions:** Draw a picture to match the story. 3. Jim has 4 big dogs and 3 small dogs. How many dogs does Jim have? Jim has _____ dogs. 4. Liv plays at the park. She plays with 3 girls and 6 boys. How many kids does she play with at the park? Liv plays with _____ kids.



Name	Week 3 Day 2 Date
BCCS-B	RPI Siena Union

Directions: Write your spelling words to fill the shapes below. How many times can you fit your spelling word into each shape?

Spelling Word Bank




BCCS-B

RPI Siena Union

Directions: Use your 5-group cards to solve.









Draw the other 5-group card to show what you did.






1. Use your 5-group cards to solve.



Draw the other 5-group card to show what you did.






Name	Week 3 Day 2 Date
BCCS-B	RPI Siena Union
Directions : There are 4 tall boys and 5 short are in all.	boys. Draw to show how many boys there
There are boys in all.	Write a number bond to match the story.
Write a number sentence to show what you di	d.
+ =	
4. There are 3 girls and 5 boys. Draw to show	w how many children there are altogether.
There are children altogether.	Write a number bond to match the story.
Write a number sentence to show what you di	d.
+ =	9



Name	_Week 3 Day 3 Date
BCCS-B	RPI Siena Union

Directions: Which word starts with a? Write the word for the picture that starts with the sound /a/:







Directions: Which word starts with i? Write the word for the picture that starts with the sound /i/:







BCCS-B

RPI Siena Union

Directions: Use the 5-group cards to count on to find the missing number in the number sentences.

a.

7





b.

8

5






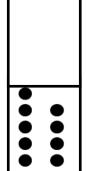


C.

7 -







d.

=



. 9

Name	

__Week 3 Day 3 Date_____

BCCS-B

RPI Siena Union

Directions: Match the number sentence to the math story. Draw a picture or use your 5-group cards to solve.

a. Scott has 3 cookies. His mom gives him some more. Now, he has 8 cookies. How many cookies did his mom give him?


Scott's mom gave him _____ cookies.

b. Kim sees 6 birds in the tree.

Some more birds fly in.

Kim sees 9 birds in the tree. How many birds flew to the tree?

birds flew to the tree.



BCCS-B			RPI S	Siena Union	
	:: Use the S ing word list	-	ank to write 5	sentences.	Use one word for
euch Spen	mg word har		lling Woi	rd Bank	
	Pen	met	jet	leg	yet
1					
 2.					
3					
4					
		 			
5					
 rections: (Circle the inc	correct spelling	word and the	n write it co	orrectly on the line.
he paper w	as wat becau	ıse I spilled my	water on it.	_	·
y pec fish	was hungry,	so I fed it.		_	
/hen he cor	ne home for	a visit, my pare	nts were happ	ру	
m going to	het a gift fo	or my birthday.		_	
loo is ther	e?" my frien	d asked when I	got to his doc	or	
					4

Name ______Week 3 Day 4 Date_____

Name ______Week 3 Day 4 Date_____

BCCS-B

RPI Siena Union

DIRECTIONS: Count on to find the missing number in the number sentences.

Teacher Sample:

The mystery number is

1.

8

The mystery number is

2.

The mystery number is

No	ame	_Week 3 Do	y 4 C	oate		
BC	CCS-B	RPI Siena	Unio	1		
Di	rections: Count on and solve the math sto	ries.				
4.	Jack reads 4 books on Monday. He reads books total. How many books does Jack			•	le read	s 7
			+		=	
		Jack reac	ls	bool	ks on T	uesday.
5.	Kate has 1 sister and some brothers. Sh many brothers does Kate have?	e has 7 brot	hers	and sister	rs in all	. How
			+		=	
			Kat	e has	br	others.
6.	There are 6 dogs in the park and some copark altogether. How many cats are in the		ire 9	dogs and	cats in	the
			+		=	

There are ____ cats total.



	NameWeek 3 Day 5 Date									
	BCCS-B RPI Siena Union									
	Directions: Use the Spelling Word Bank to unscramble each word.									
				Spe	lling '	Word	Bank			
	Pen	met	jet	yet	leg	wet	get	who	came	pet
1.	mte									
2.	meoc									
3.	tge									
4.	how									
5.	tej									
6.	yte									
7.	nep			-						
8.	tpe									
9.	wte									

10. gel _____

Name	Week 3 Day 5 Date
BCCS-B	RPI Siena Union
 Write the parts and t 	ising counting on or drawing. he whole you used to find your answer in a number bond. are the parts and the whole.
 How many roosters do rooster into the roost 	I have if I had 3 in one rooster house, then moved 1 more er house?
2. Show a number bond f	
What numbers are the	e parts?

____and____



Name	

1st Grade Homework Remote Learning Packet Week 4







Dear Educator,

My signature is proof that I have reviewed my scholar's work and supported him to the best of my ability to complete all assignments.

(Parent Signature)	(Date)

Parents please note that all academic are also available on our website at www.brighterchoice.org under the heading "Remote Learning." All academic packet assignments are mandatory and must be completed by all scholars.



Name ____

_Week 4 Day 1 Date__

BCCS-B

RPI Siena Union



Directions: Count on to add





5



1 =



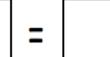
Write what you say when you count on.

α.

5



2







b.

7



2 =







c.



= 6



3





d.



= 7









Name	Week 4 Day 1 Date			
	,			
BCCS-B	RPI Siena Union			

Directions:

- Read the passage.
- Answer the questions.
- List the words you already know how to read on the next page.

School Carnival

Rico's class went to the school carnival today. It was a lot of fun. Rico won two prizes. He won a blue balloon and a toy car. He had a great time with all his friends. First, he played a few games. Then, he got popcorn and lemonade with his friends. Finally, he got to watch a magic show. Rico can't wait to go home to tell his parents about the fun day!

Questions:

1.	Who did Rico spend time with at the carnival?
Ri	co spent time with
	at the carnival
2.	If you went to the carnival with Rico, what would your favorite part be?
M	y favorite part of the carnival would be

Name	Week 4 Day 1 Date
BCCS-B	RPI Siena Union
Directions: Use the lines below to write we the previous page.	ords that you know from the story on

Remember to study your spelling words!



Name ______Week 4 Day 2 Date_____

BCCS-B

RPI Siena Union

Directions: Use your 5-group cards or your fingers to count on to solve.





Show the shortcut you used to add.

6



2

5

3

3.

 $\left(+\right)$

3

Show the strategy you used to add.

4.

8



2



7



2

5.

6



3

6.

= | 7



2

27

Name	Week 4 Day 2 Date			
BCCS-B	RPI Siena Union			

Directions:

- Sort the words into two groups:
 - One with /a/ sounds
 - One with /i/ sounds

Spelling Word Bank

	cab	crab	bit	bag	bit	can	hit	tab	zap	fit	
		/a/							/i/		
cat						kit					



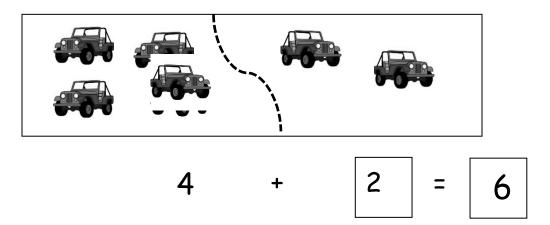
BCCS-B

RPI Siena Union

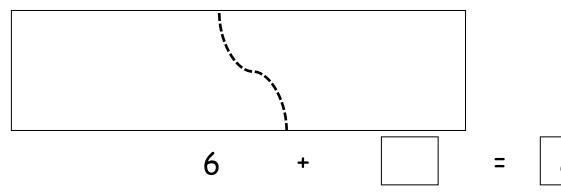
RPI Siena Union

Directions: Use simple math pictures to solve 4 + ? = 6

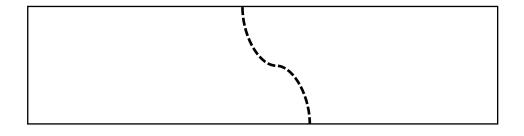
Teacher Sample:



1. Use simple math pictures to solve 6 + ? = 8



2. Use simple math pictures to solve 3 + ? = 7



30

3

+



Name	Week 4 Day 3 Date
BCCS-B	RPI Siena Union
Directions:	
Read the passage.Answer the questions.Write and draw your fa	vorite part of the story on the next page.
<u>I</u> †	Is a Birthday Party
I open the door. The	e children sing "Happy birthday." It is
a birthday party. Th	ey have a balloon for me. They have a
card for me. I open	the card. They have a box for me. I
open the box. I like	what is in the box. It is a toy train. It
is a happy birthday p	party!
Questions:	
1. How did he know that it w	as a birthday party?
He knew it was a birthday par	ty because
2. Why did they give him o	box?
They gave him a box because _	

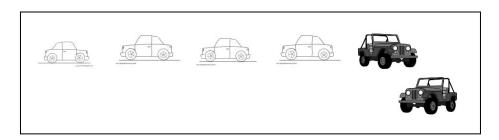
Name	Week 4 Day 3 Date				
BCCS-B	RPI Siena Union				
Directions: Write and draw yo	our favorite part of the passage It Is a Birthday Party				



BCCS-B

RPI Siena Union

1. Use simple math drawings. Draw more to solve 4 + ? = 6.







2. Use your 5-group cards to solve 6 + ? = 8

6

8

6



8

3. Use counting on to solve 7 + ? = 10





10

Name	Week 4 Day 4 Date
BCCS-B	RPI Siena Union
Directions:	
Finish this sentenceRead your sentences starter to some	one at home ©
This year, I want to learn about	

Remember to study your spelling words!



Name	Week 4 Day 5 Date
BCCS-B	RPI Siena Union

Directions: Unscramble your spelling words.

Spelling Word Bank

pin	sit	fix	will	zip	hid	his	rip	have	some
nip				_	vhea _				_
xif				_	dhi				_
tsi				_	liwl				-
pzi				_	shi				-
emos					pri				_

Name	_Week 4 Day 5 Date
BCCS-B	RPI Siena Union

Directions: Choose 5 words to write in sentences below.

Spelling Word Bank

pin sit fix will zip hid his rip have some
--

Sentences:

1.	
2.	
3.	
4.	
5.	