

1st Grade Modified Homework Remote Learning Packet Week 3








Dear Educator,

My signature is proof that I have reviewed my scholar's work and supported him to the best of my ability to complete all assignments.

(Parent Signature)	(Date)

Parents please note that all academic are also available on our website at www.brighterchoice.org under the heading "Remote Learning." All academic packet assignments are mandatory and must be completed by all scholars.



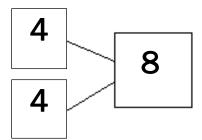
Name	Week 3 Day 1 Date		
BCCS-B	RPI Siena Union		
Directions: Answer the question	n below in a complete sentence.		
What fo	ood do you really like to eat?		
Teacher Sample: I really like t	o eat Brussel Sprouts.		
I really like to eat	·		
This time write the entire sen	itence on your own.		
Draw an illustration to match yo	our sentence.		

Directions: Use the picture to tell a math story.

Teacher Sample:




Write a number bond to match your story.




Write a number sentence to tell the story.

There are _____ sharks.

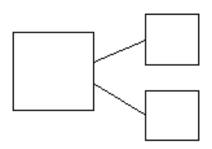
2. Use the picture to tell a math story.



Write a number sentence to tell the story.



Write a number bond to match your story.



There are _____ students.

4

me	\	Week 3 Day 1 Date	
CS-B RPI Siena Union			
Directions: Draw a picture to mate	ch the story.		
Jim <mark>has 4 big dogs</mark> and <mark>3 small dog</mark>	<mark>js</mark> . <u>How many</u>	dogs does Jim have	2
+ =		Jim has	dogs.
iv plays at the park. She plays w	ith <mark>3 airle an</mark>	46	
p <mark>oys. How many kids does she pla</mark>			
		1 1	1.5.1
_ - T		Liv plays with	kids



Name	Week 3 Day 2 Date		
BCCS-B	RPI Siena Union		

Directions: Write your spelling words to fill the shapes below. How many times can you fit your spelling word into each shape?

Spelling Word Bank

			<u> </u>	eming	Word	Dunk			
pen	met	jet	leg	yet	wet	pet	get	who	came
			\						
				^			,		
						\		_	
				,			/ /		
\									
					7				
									7
					\				

Directions: Use your 5-group cards to solve.


















Draw the other 5-group card to show what you did.





1. Use your 5-group cards to solve.












Draw the other 5-group card to show what you did.





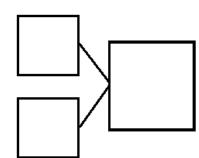
Name	Week 3 Day 2 Date		
BCCS-B	RPI Siena Union		

Directions: There are 4 tall boys and 5 short boys. Draw to show how many boys there are in all.

Write a number bond to match the story.



Write a number sentence to show what you did.

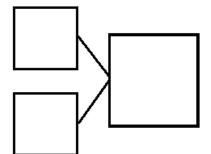


4. There are 3 girls and 5 boys. Draw to show how many children there are altogether.

Write a number bond to match the story.

There are _____ children altogether.

Write a number sentence to show what you did.






Name	Week 3 Day 3 Date		
BCCS-B	RPI Siena Union		

Directions: Which word starts with a? Write the word for the picture that starts with the sound /a/:







Directions: Which word starts with i? Write the word for the picture that starts with the sound /i/:







BCCS-B

RPI Siena Union

Directions: Use the 5-group cards to count on to find the missing number in the number sentences.

a.

+


:



b.

5









c.

7

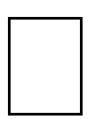







d.







Name	
	_

____Week 3 Day 3 Date_____

BCCS-B

RPI Siena Union

Directions: Match the number sentence to the math story. Draw a picture or use your 5-group cards to solve.

a. Scott has 3 cookies. His mom gives him some more. Now, he has 8 cookies.
 How many cookies did his mom give him?

Scott's mom gave him _____ cookies.

b. Kim sees 6 birds in the tree.
 Some more birds fly in.
 Kim sees 9 birds in the tree. How

many birds flew to the tree?

4 + ? = 8

birds flew to the tree.



BCCS-B	RPI Siena Union				
	ions : Use the Spelling Word Bank to write 5 sentences. Use one word for pelling word listed here:				
euch spen	ing word har		lling Wor	rd Bank	
	Pen	met	jet	leg	yet
1					
2.					
3					
4					
5					
 rections: (Circle the inc	correct spelling	word and thei	n write it co	orrectly on the line.
he paper w	as wat becau	ıse I spilled my	water on it.	_	
ly pec fish	was hungry,	so I fed it.		_	
/hen he cor	ne home for	a visit, my pare	nts were happ	ру	
m going to	het a gift fo	or my birthday.		_	
loo is ther	e?" my frien	d asked when I	got to his doc	or	
					a de la companya de

Name ______Week 3 Day 4 Date_____

Name ______Week 3 Day 4 Date_____

BCCS-B

RPI Siena Union

DIRECTIONS: Count on to find the missing number in the number sentences.

Teacher Sample:



The mystery number is

1.

8

The mystery number is

2.

The mystery number is

Name	Week 3 Day 4 Date
BCCS-B	RPI Siena Union
Directions: Count on and solve the ma	nth stories.
4. Jack <mark>reads 4 books</mark> on Monday. He books total. <u>How many books does</u>	e <mark>reads some more</mark> on Tuesday. He reads <mark>7</mark> : Jack read on Tuesday?
	+ =
	Jack reads books on Tuesday.
5. Kate has 1 sister and some brother many brothers does Kate have?	rs. She has <mark>7 brothers and sisters in all</mark> . <u>How</u>
	+ =
	Kate has brothers.
 There are 6 dogs in the park and s park altogether. How many cats ar 	come cats. There are <mark>9 dogs and cats</mark> in the re in the park?
	+ =
	There are cats total



Name			Week	3 Day 5	Date			
BCCS-B	BCCS-B RPI Siena Union							
Directions: Use the Spelling Word Bank to unscramble each word.								
	Spe	elling	Word	Bank				
Pen met jet	yet	leg	wet	get	who	came	pet	
1. mte	_							
2. meoc	_							
3. †ge	_							
4. how								
5. tej	_							
6. yte	_							
7. nep								
8. tpe	_							
9. wte								

10. gel _____

Name	Week 3 Day 5 Date
BCCS-B	RPI Siena Union
 Write the parts and the 	ing counting on or drawing. e whole you used to find your answer in a number bond. are the parts and the whole.
 How many roosters do I rooster into the rooster 	I have if I had <mark>3 in one rooster house, then moved 1 more r house?</mark>
2. Show a number bond for	r the first problem:
3. What number in the nur	nber bond is the whole?
What numbers are the p	parts?
	_and



Name	

1st Grade Modified Homework Remote Learning Packet Week 4







Dear Educator,

My signature is proof that I have reviewed my scholar's work and supported him to the best of my ability to complete all assignments.

(Parent Signature)	(Date)

Parents please note that all academic are also available on our website at www.brighterchoice.org under the heading "Remote Learning." All academic packet assignments are mandatory and must be completed by all scholars.



Name ____

_Week 4 Day 1 Date__

BCCS-B

RPI Siena Union



Directions: Count on to add





5







Write what you say when you count on.

α.





2







b.











c.



: 6



3





d.



= 7









Name	_Week 4 Day 1 Date
BCCS-B	RPI Siena Union

Directions:

- Read the passage.
- Answer the questions.
- List the words you already know how to read on the next page.

School Carnival

Rico's class went to the school carnival today. It was a lot of fun. Rico won two prizes. He won a blue balloon and a toy car. He had a great time with all his friends. First, he played a few games. Then, he got popcorn and lemonade with his friends. Finally, he got to watch a magic show. Rico can't wait to go home to tell his parents about the fun day!

Questions:

1.	Who did Rico spend time with at the carnival?
Ri	co spent time with
	at the carnival
2.	If you went to the carnival with Rico, what would your favorite part be?
M	y favorite part of the carnival would be

Name	Week 4 Day 1 Date
BCCS-B	RPI Siena Union
Directions: Use the lines below to write the previous page.	words that you know from the story on

Remember to study your spelling words!



Name ______Week 4 Day 2 Date_____

BCCS-B

RPI Siena Union

Directions: Use your 5-group cards or your fingers to count on to solve.





Show the shortcut you used to add.

6



2

5



3

3.

(+)

3

Show the strategy you used to add.

4.

8



2



7



2

5.



= | 6



3

6.



= | 7



2

27

Name	_Week 4 Day 2 Date
BCCS-B	RPT Siena Union

Directions:

- Sort the words into two groups:
 - One with /a/ sounds
 - One with /i/ sounds

Spelling Word Bank

	cab	crab	bit	bag	bit	can	hit	tab	zap	fit
		/a/							/i/	
cat						kit				



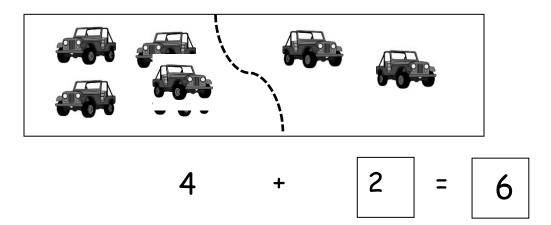
BCCS-B

RPI Siena Union

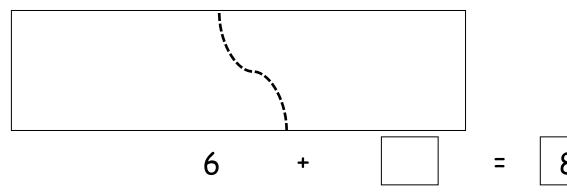
RPI Siena Union

Directions: Use simple math pictures to solve 4 + ? = 6

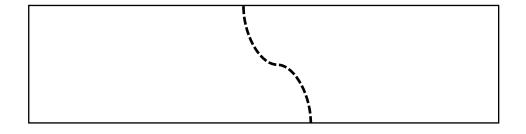
Teacher Sample:



1. Use simple math pictures to solve 6 + ? = 8



2. Use simple math pictures to solve 3 + ? = 7



30

3

+



Name	Week 4 Day 3 Date
BCCS-B	RPI Siena Union
Directions:	
Read the passage.Answer the questions.Write and draw your fa	vorite part of the story on the next page.
<u>I†</u>	Is a Birthday Party
I open the door. The	e children sing "Happy birthday." It is
a birthday party. Th	ey have a balloon for me. They have a
card for me. I open	the card. They have a box for me. I
open the box. I like	what is in the box. It is a toy train. It
is a happy birthday	party!
Questions:	
1. How did he know that it w	as a birthday party?
He knew it was a birthday par	ty because
2. Why did they give him o	ı box?
They gave him a box because _	

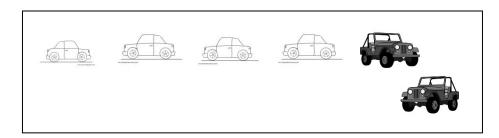
Name	Week 4 Day 3 Date
BCCS-B	RPI Siena Union
Directions: Write and draw yo	our favorite part of the passage It Is a Birthday Party



BCCS-B

RPI Siena Union

1. Use simple math drawings. Draw more to solve 4 + ? = 6.







2. Use your 5-group cards to solve 6 + ? = 8

6

8

6



8

3. Use counting on to solve 7 + ? = 10





10

Name	Week 4 Day 4 Date	
BCCS-B	RPI Siena Union	
Directions:		
 Finish this sentence Read your sentences starter 	to someone at home ©	
This year, I want to learn about		

Remember to study your spelling words!



Name	Week 4 Day 5 Date
BCCS-B	RPI Siena Union

Directions: Unscramble your spelling words.

Spelling Word Bank

pin	sit	fix	will	zip	hid	his	rip	have	some
nip				_	vhea _				_
xif _				_	dhi				_
tsi				_	liwl				-
pzi	 				shi				_
emos					pri				_

Name	Week 4 Day 5 Date
BCCS-B	RPI Siena Union

Directions: Choose 5 words to write in sentences below.

Spelling Word Bank

pin sit fix will zi	p hid his rip	p have some
---------------------	---------------	-------------

Sentences:

1.	
2.	
3.	
4.	
5.	