

Name _____

1st Grade Math Remote Learning Packet Week 9








Dear Educator,

My signature is proof that I have reviewed my scholar's work and supported him to the best of my ability to complete all assignments.

(Parent Signature)	(Date)

Parents please note that all academic packets are also available on our website at www.brighterchoice.org under the heading "Remote Learning." All academic packet assignments are mandatory and must be completed by all scholars.



Name: ______BCC5-B

Week 9 Day 1 Date: _____ RPI SIENA UNION

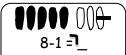
Problem Set

Directions: Cross off, when needed, to subtract.

1.



2.



If you want, make a 5-group drawing for each problem like the ones above. Show the subtraction.

3.

5.

7.

9.

10.


Name: ______BCCS-B

Week 9 Day 1 Date: ______RPI SIENA UNION

Problem Set (2)

Directions: Cross off, when needed, to subtract.

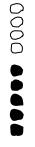
11.



12.



13.



Subtract.

17. Fill in the missing number. Visualize your 5-groups to help you.

Week 9 Day 1 Date: _____ RPI SIENA UNION

Exit Ticket

Directions: Complete the number sentences. Draw a quick math drawing to help you.



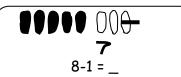
$$\bigcirc$$
 6

$$\bigcirc$$
 2

Week 9 Day 1 Date: _____ RPI SIENA UNION


Homework

Directions: Subtract. If you want, use a 5-group drawing for each problem.



1.

3.



5.

} 6

7.

Name: BCCS-B

Week 9 Day 1 Date: _____ RPI SIENA UNION

Homework (2)

Directions: Write the subtraction number sentence to match the 5-group drawing.

9.

10.




11.






12.

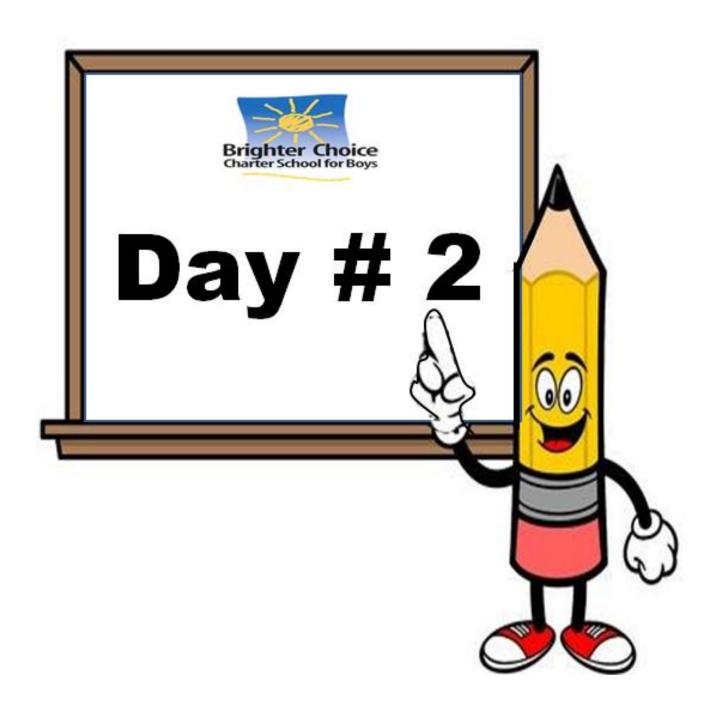


13.



	_	
_	_	

14. Fill in the missing number. Visualize your 5-groups to help you.

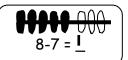


Name: ______BCC5-B

Week 9 Day 2 Date: _____ RPI SIENA UNION

Problem Set

Directions: Cross off to subtract.



1.

Directions: Subtract. Make a math drawing, like those above, for each.

3.

5.

7.

9.

Name: ______BCCS-B

Week 9 Day 2 Date: _____ RPI SIENA UNION

Problem Set (2)

Directions: Cross off, when needed, to subtract.

11.



12.



13.



Directions: Subtract. Make a math drawing, like those above, for each.

14. 15. 16.

17. Fill in the missing number. Visualize your 5-groups to help you.

Name: _____BCCS-B

Week 9 Day 2 Date: _____ RPI SIENA UNION

Exit Ticket

Directions: Make 5-group drawings to show the subtraction.

1.

2.

3.

4.

5.



$$\bigcirc$$
 4

$$\bigcirc$$
 6

$$\bigcirc$$
 3

Name:

Week 9 Day 2 Date: _____

BCCS-B

Homework

RPI SIENA UNION

Directions: Cross off to subtract.

Directions: Make a 5-group drawing like those above. Show the subtraction.

Week 9 Day 2 Date: _____ RPI SIENA UNION

Homework (2)

Directions: Make a 5-group drawing like the model for each problem. Show the subtraction.

7.

8.

Directions: Write the subtraction number sentence to match the 5-group drawing.

12.



13.



- =

____ ~ ___ = ____




Week 9 Day 3 Date: _____ RPI SIENA UNION


Problem Set (1)

Directions: Solve the sets of number sentences. Look for easy groups to cross off.


1.



2.

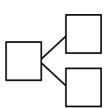


3.

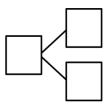


Directions: Subtract. Make a math drawing for each problem like the ones above. Write a number bond.

4.



5.



Name:

Week 9 Day 3 Date: _____

BCCS-B

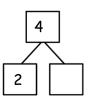
RPI SIENA UNION

Problem Set (2)

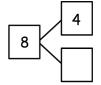
6. Solve. Visualize your 5-groups to help you.

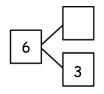
e.
$$9 - = 5$$

Complete the number bond and number sentence for each problem.









13. Complete the number sentences below. Circle the strategy that can help.










16

doubles

Name:	Week 9 Day 3 Date:
BCCS-B	RPI SIENA UNION

Exit Ticket

Directions: Solve the number sentences. Make a number bond. Draw a picture or write a statement about the strategy that helped you.



Name: _____

Week 9 Day 3 Date: _____ RPI SIENA UNION


BCCS-B


Homework (1)

Directions: Solve the sets of number sentences. Look for easy groups to cross off.




1.





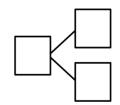
3.



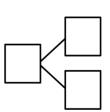
7 - 5 = ____ 6 - 5 = ____

Directions: Subtract. Make a math drawing for each problem like the ones above. Write a number bond.

4.



5.



10 - 5 = _____

6. Solve. Visualize 5-groups to help you.

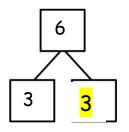
Name: _____ BCCS-B

Week 9 Day 3 Date: _____ RPI SIENA UNION

Homework (2)

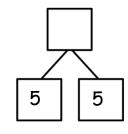
Directions: Complete the number sentence and number bond for each problem.

7.



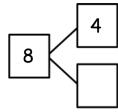
6 - 3 = <u>3</u>

8.



- 5 = 5

9.



10. Match the number sentence to the strategy that helps you solve.



b. 8 - ___ = 3



c. 10 - ___ = 5



d. ____ - 3 = 3





Name:	Week 9 Day 4 Date:
BCCS-B	RPI SIENA UNION

Problem Set (1)

Directions: Study the addition chart to solve and write related problems.

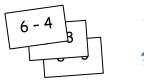
	_									
1+9										
1+8	2 + 8						ct on the	ince and e.	l facts.	
1+7	2+7	3+7				ard.	Find the related addition fact on the chart and shade it in.	Write the subtraction sentence and the shaded addition sentence.	Write the other two related facts.	Continue for at least 4 turns.
1+6	2+6	3+6	4+6			Pick a subtraction card.	Find the related addi chart and shade it in.	subtract I additior	other tw	or at leas
1+5	2 + 5	3 + 5	4 + 5	5 + 5] :k a subt	nd the re art and s	rite the e shadeo	rite the	ntinue fo
1+4	2+4	3+4	4+4	5+4	6+4	Pic			<u> </u>	<u>ვ</u>
1+3	2+3	3+3	4+3	5+3	6+3	7+3				
1+2	2+2	3+2	4+2	5+2	6+2	7+2	8+2			
1+1	2+1	3+1	4+1	5+1	6+1	7+1	8+1	9+1		
1+0	2+0	3+0	4+0	5+0	0+9	7+0	8+0	0+6	10+0	
	•				<u>'</u>	•	•	•	•	

Name: ______BCC5-B

Week 9 Day 4 Date: _____ RPI SIENA UNION

Problem Set (2)

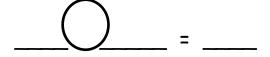
Directions: Choose an expression card, and write 4 problems that use the same parts and totals. Shade the totals orange.



6.4.2 4.2.6 2.4.6 6.2.4

1. ____ = ____

____ + ____ = ____



3. ____ = ____

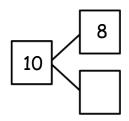
____ + ____ = ____

Name: _______ BCCS-B Week 9 Day 4 Date: _____ RPI SIENA UNION

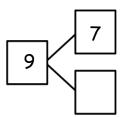
Exit Ticket

Directions: Write the related number sentences for the number bonds.

1.



2.



____ = ____

____ + ____ = ____

____ = ____

____ = ____

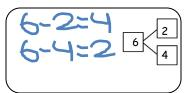
Name:	Week 9 Day 4 Date:
BCCS-B	RPI SIENA UNION

Homework

Directions: Solve the unshaded addition problems

1+0	1 + 1	1+2	1+3	1 + 4	1+5	1+6	1+7	1+8	1+9	l
2+0	2 + 1	2 + 2	2 + 3	2 + 4	2 + 5	2+6	2 + 7	2 + 8		o w
3 + 0	3 + 1	3 + 2	3 + 3	3 + 4	3 + 5	3 + 6	3 + 7			•
4+0	4 + 1	4 + 2	4 + 3	4 + 4	4+5	4+6				
5+0	5 + 1	5 + 2	5 + 3	5 + 4	5 + 5		•			
6+0	6 + 1	6 + 2	6 + 3	6 + 4		•				
7+0	7 + 1	7+2	7 + 3							
8 + 0	8 + 1	8 + 2								
9+0	9 + 1									
10 + 0								4 +	2	

Directions: Pick an addition fact from the chart. Use a blanket piece of paper or index cards to write the two subtraction facts that would have the same number bond. Repeat in order to make a set of subtraction flash cards. To help you practice your addition and subtraction facts even more, make your own number bond flash cards with the templates on the last page.



Ь

Keep this page blank for flash cards


Keep this page blank for flash cards					



Name:	Week 9 Day 5 Date:
BCCS-B	RPI SIENA UNION

Homework

Directions: Solve each subtraction problem. Use the color code chart below to color each balloon.







Name

1st Grade Math Remote Learning Packet Week 10







Dear Educator,

My signature is proof that I have reviewed my scholar's work and supported him to the best of my ability to complete all assignments.

(Parent Signature)	(Date)

Parents please note that all academic packets are also available on our website at www.brighterchoice.org under the heading "Remote Learning." All academic packet assignments are mandatory and must be completed by all scholars.



Take out your

End of Module Assessment


Name: ______BCCS-B

Week 10 Day 1 Date: _____ RPI SIENA UNION

Homework

Subtract and write the correct number in the box

- 1		
my 2	5 – 1 =	6 – 1 =
المكالحة	5 - 3 =	7 - 2 =
7	5 – 2 =	9 - 1 =
Jan 1	7 - 1 =	1 - 0 =
(m)	6 - 3 =	3 - 1 =
3	6 – 2 =	8 - 2 =
3	8 – 1 =	8 - 3 =
(Fred)	3 – 2 =	3 - 3 =
(3)	4 - 3 =	4 - 2 =
May	2 - 2 =	1 - 1 =
V ~6	M.	



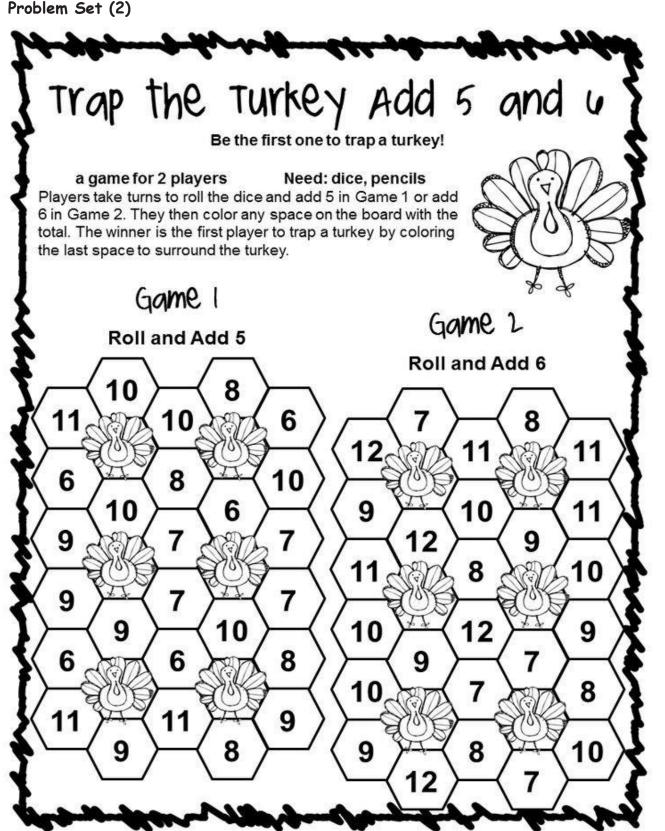
Name:	Week 10 Day 2 Date:
BCCS-B	RPI SIENA UNION

Problem Set (1)

Directions: When I say "go", start solving the math problems. When you are finished unmute and say BINGO! The first five scholars win the game.


В	ı	N	G	0
8 + 9	4 + 8	1 + 5	3 + 4	5 + 9
1 + 5	2 + 6	8 + 10	4 + 8	2 + 11
2 + 11	8 + 9	4 + 8	2 + 11	2 + 6
8 + 10	1 + 17	5 + 9	2 + 2	5 + 5
2 + 2	2 + 2	3 + 9	8 + 9	3 + 4

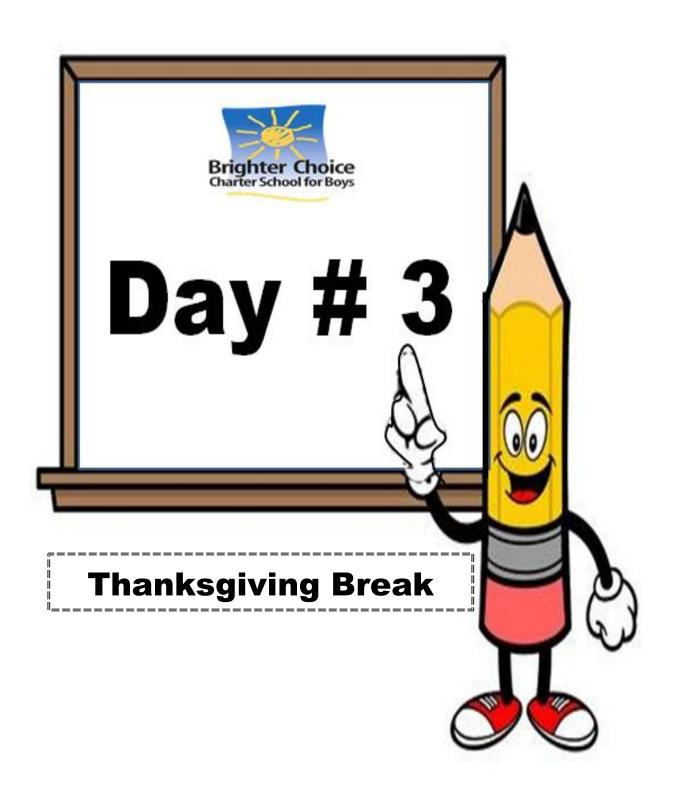
Name:	Week 10 Day 2 Date:		
BCCS-B	RPI SIENA UNION		



Name:	Weel	k 10 Day 2	Date:
BCCS-B	RPI	SIENA	UNION
Homework			

Write the answers to these addition facts into the bubbles. Shade the fish answers: 5 or 6 red, 7 or 8 green, 9 or 10 yellow.





Name: ______BCC5-B

Week 10 Day 3 Date: _____ RPI SIENA UNION


Homework

Find the Answer



add 2		
13	15	
17		
9		
16		

add 10	
15	
20	
14	
10	



subtract 2		
6	4	
15		
18		
10		

subtract 10		
12		
27		
19		
20		



Name:

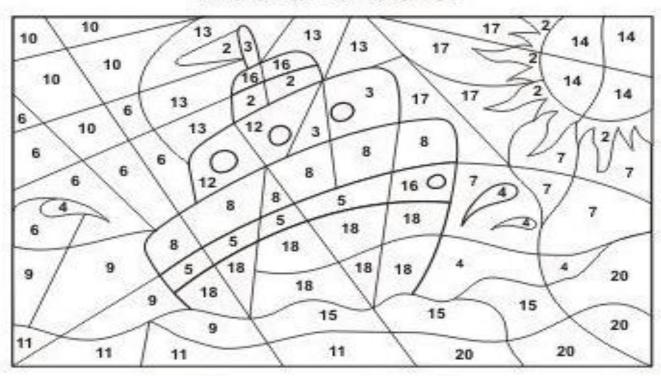
Week 10 Day 4 Date: ______

RPI SIENA UNION

BCCS-B

Homework

Add and color





Name:	Week 10 Day 5 Date:
BCCS-B	RPI SIENA UNION
Homework	

Directions: Subtract. Color the picture using the color code.

