

	9
Name_	

## Kindergarten Math Remote Learning Packet Week 9





Dear Educator,

My signature is proof that I have reviewed my scholar's work and supported him to the best of my ability to complete all assignments.

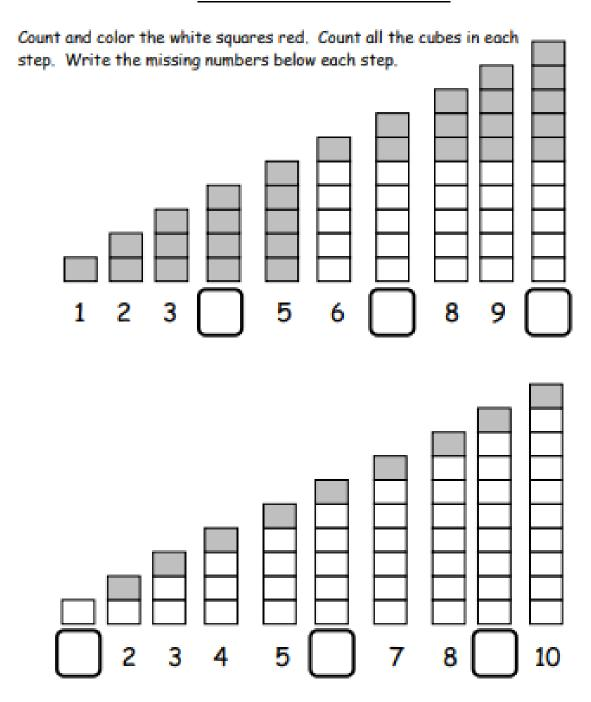
(Parent Signature)	(Date)

Parents please note that all academic packets are also available on our website at <a href="www.brighterchoice.org">www.brighterchoice.org</a> under the heading "Remote Learning." All academic packet assignments are mandatory and must be completed by all scholars.



Name W	Week 9 Day 1 Date:


## **Module 1 Lesson 30 Problem Set**



Name	Week 9 Day 1 Date:
	-

## **Module 1 Lesson 30 Exit Ticket**

Draw a stair that shows 1 more, and write the new number in the box.



**SUNY Cortland** 

**SUNY Morrisville** 

## **Module 1 Lesson 31 Practice Sheet**

**Directions:** Write the number 9 in pencil on this paper.







\_\_\_\_







\_\_\_\_

Color 9 happy faces.

Circle a different group of 9 happy faces.















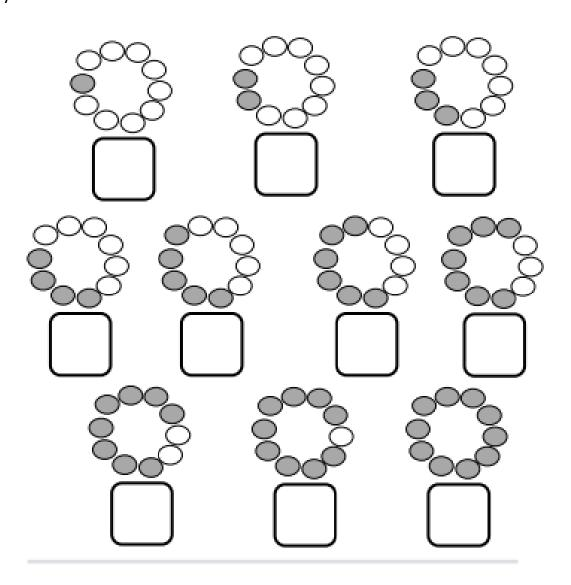




Name	Week 9 Day 2 Date:	
	-	
BCCS-B	SUNY Cortland	SUNY Morrisville

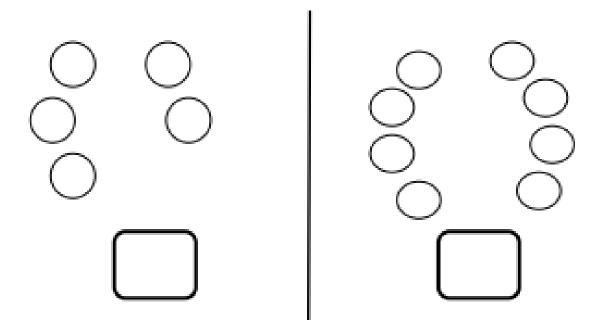
## **Module 1 Lesson 31 Problem Set**

**Directions:** Color the empty circles orange, and count. Count the gray circles, and write how many gray circles in the box.



Name	Week 9 Day 2 Date	
BCCS-B	SUNY Cortland	SUNY Morrisville

**Directions:** Count the white circles, and color them blue. Draw 1 more, and count all the circles. Write how many.




**SUNY Cortland** 

**SUNY Morrisville** 


## **Module 1 Lesson 31 Exit Ticket**


Color the stars blue. Draw 1 more star. Color it blue, and write how many.

\*\*\*



Color the happy faces red. Draw 1 more happy face. Color it red, and write how many.

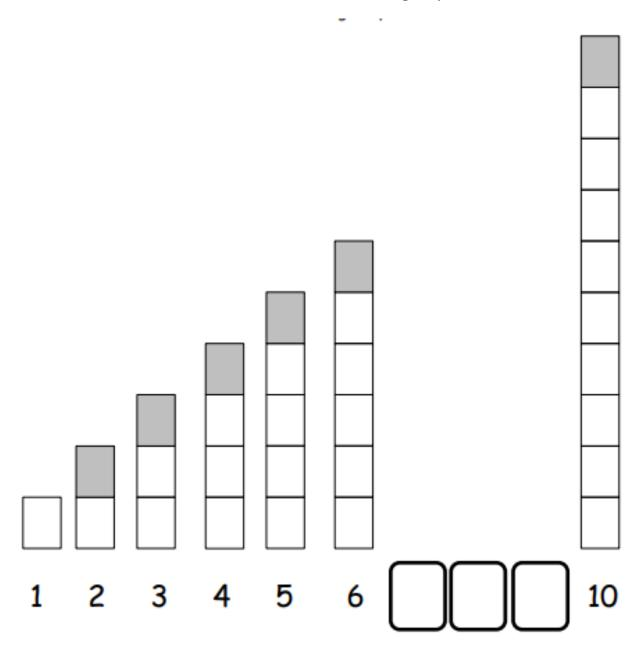




Name	Week 9 Day 3 Date:
------	--------------------

## **Module 1 Lesson 32 Problem Set**

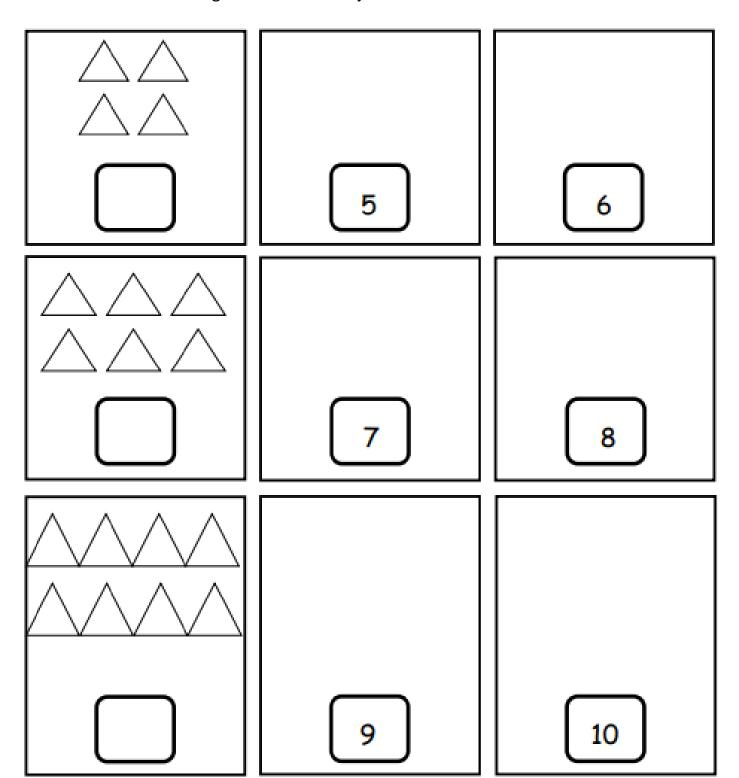
**Directions:** Draw and write the number of the missing steps.



**SUNY Cortland** 

**SUNY Morrisville** 

**Directions:** Write the missing number. Draw objects to show the numbers



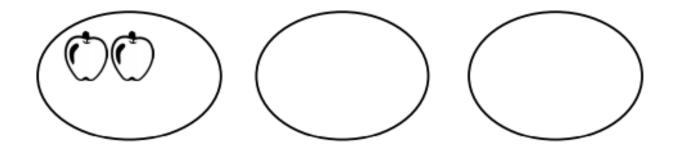
SUNY Cortland SUNY Morrisville

## **Module 1 Lesson 32 Exit Ticket**

Write the missing numbers.

3, \_\_\_\_, 6, 7, \_\_\_\_, \_\_\_

Draw 1 more apple each time.



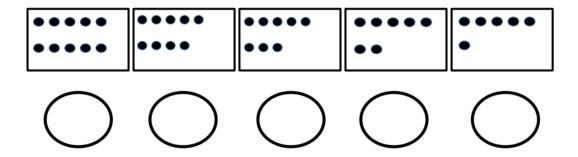


**SUNY Cortland** 

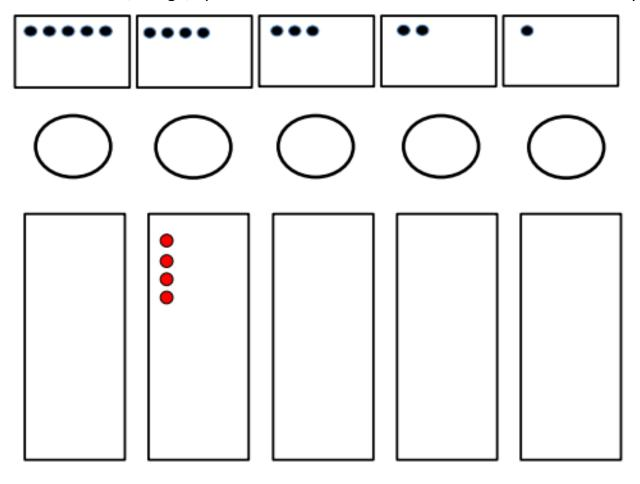
**SUNY Morrisville** 

#### **Module 1 Lesson 33 Problem Set**

**Directions:** Count the dots. Write how many in the circle.




Directions: Count the dots. Write how many in the circle. Draw the same number of dots below the circle, but go, up and down instead of across. The number 4 is done for you.

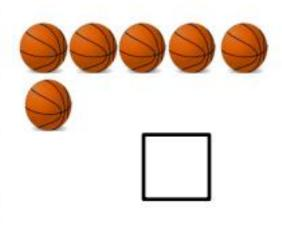


Name	Week 9 Day 4 Date:
	-

Count the balloons. Cross out 1 balloon. Count and write how many balloons are left in the box.




Count the basketballs. Cross out 1 basketball. Count and write how many basketballs are left in the box.



Name Week 9 Day 4 Date:	
-------------------------	--

## **Module 1 Lesson 33 Exit Ticket**

**Directions:** Draw a line to match the picture to its number.



N	٦	m	$\sim$	
١N	ld	m	e	

10

# Kindergarten Math Remote Learning Packet Week 10






Dear Educator,

My signature is proof that I have reviewed my scholar's work and supported him to the best of my ability to complete all assignments.

(Parent Signature)	(Date)

Parents please note that all academic packets are also available on our website at <a href="www.brighterchoice.org">www.brighterchoice.org</a> under the heading "Remote Learning." All academic packet assignments are mandatory and must be completed by all scholars.

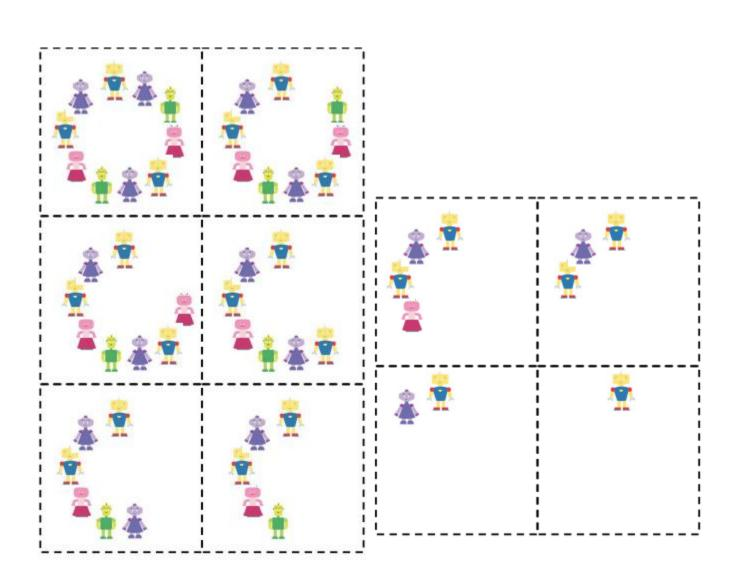


Name	Week 10 Day 1 Date:	
RCCS-R	SUNY Cortland	SUNY Morrisville

## **Module 1 Lesson 34 Problem Set**

**Directions:** Have students cut out the robots. Read the story again as the students glue the robots below the correct number. Begin with 10 and go all the way down to 1.

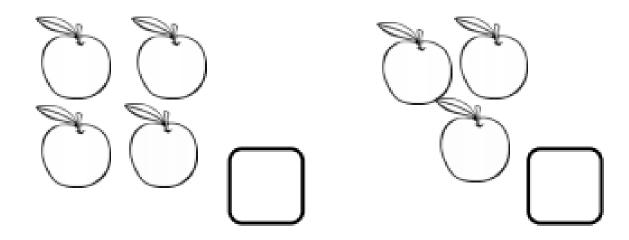
1	2	3	4	5
6	7	8	9	10




Name	Week 10 Day 1 Date:

## **Module 1 Lesson 34 Exit Ticket**

**Directions:** Count and write the number of apples. Color only the group of apples that is 1 less.



Count and write the number of hearts. Color only the group of hearts that is 1 less.



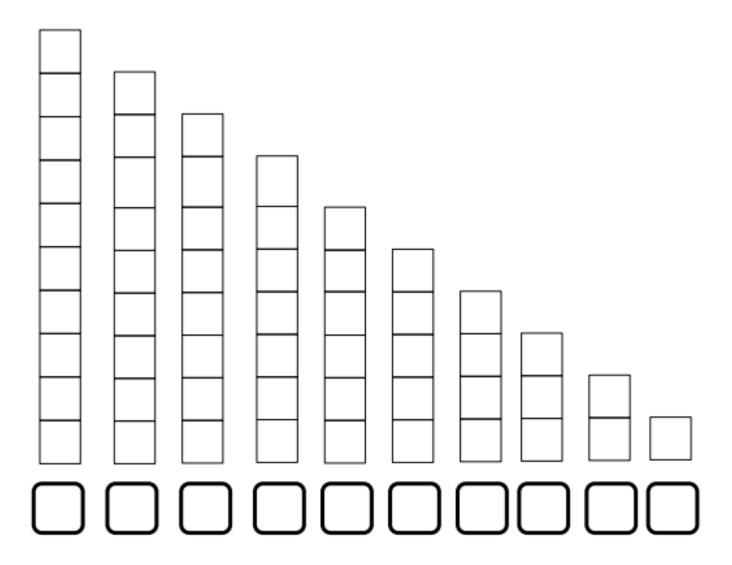


Name	Week 10 Day 2 Date:
	· · · · · · · · · · · · · · · · · · ·

**SUNY Cortland SUNY Morrisville** 

#### **Module 1 Lesson 35 Problem Set**

**Directions:** Count the number of cubes in a stair. Cross off the top cube. Use your words to say, "10. One less is nine. 9. One less is eight." Keep going all the way to the bottom of the stairs! Write how many cubes are in the stairs after you cross off the top cube.



Name	Week 10 Day 2 Date:

**SUNY Cortland SUNY Morrisville** 

## **Module 1 Lesson 35 Exit Ticket**

**Directions:** Count and say the number of cubes in the towers. Count the cubes that are crossed out. Say "1 less," and write the number.

