

Name

1st Grade Science Remote Learning Packet

Week 32



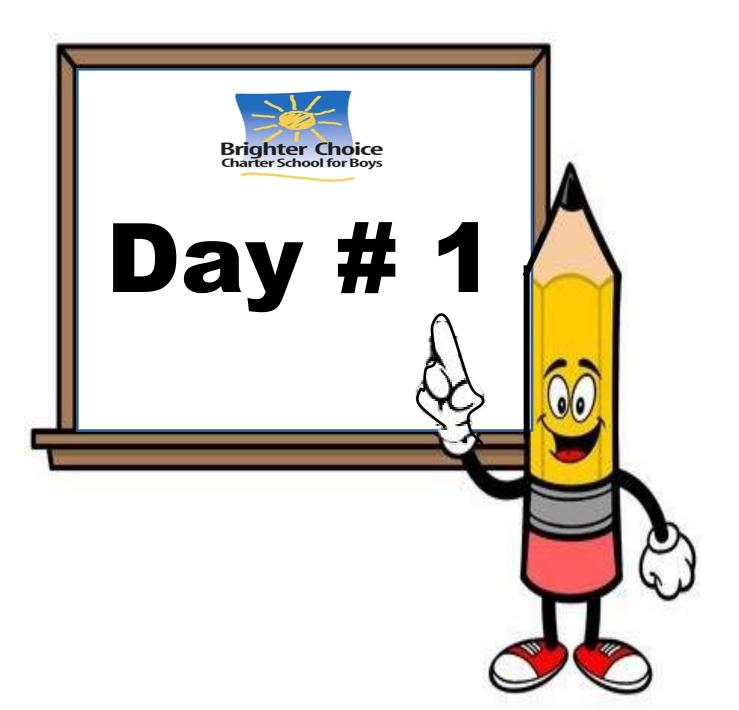
Dear Educator,

My signature is proof that I have reviewed my scholar's work and supported him to the best of my ability to complete all assignments.

(Parent Sign	ature)
--------------	--------

(Date)

Parents please note that all academic packets are also available on our website at <u>www.brighterchoice.org</u> under the heading "Remote Learning." All academic packet assignments are mandatory and must be completed by all scholars.



Name: _	
BCCS-B	


Week 32 Day 1 Date: _____ RPI SIENA UNION

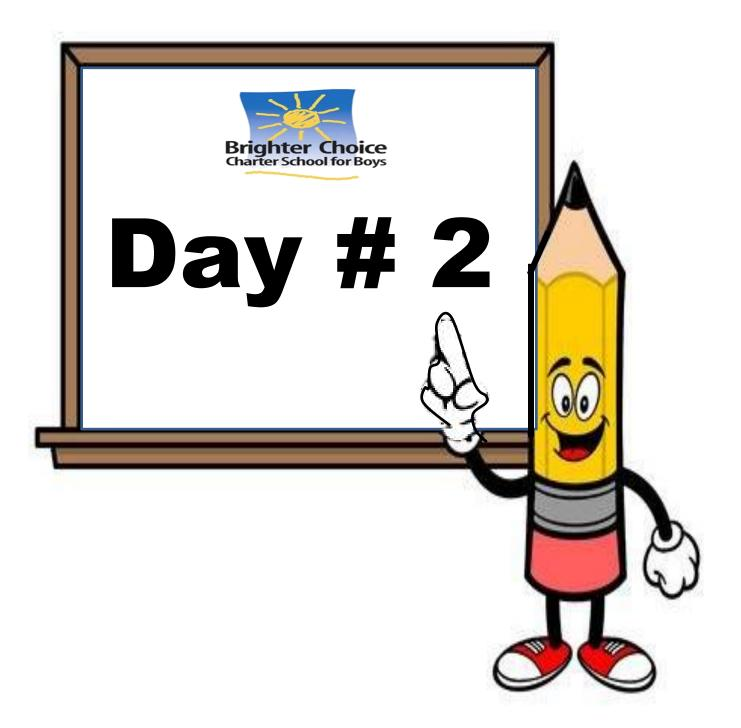
1



HABITAT








Name: _

BCCS-B


Week 32 Day 2 Date: _____ RPI SIENA UNION



POND ECOSYSTEM



OCEAN ECOSYSTEM



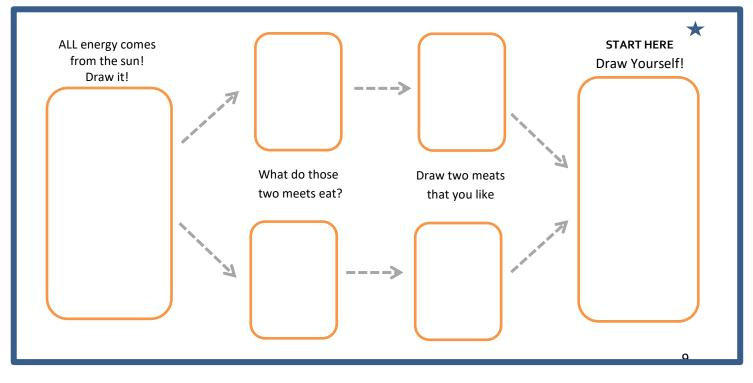
RAIN FOREST ECOSYSTEM



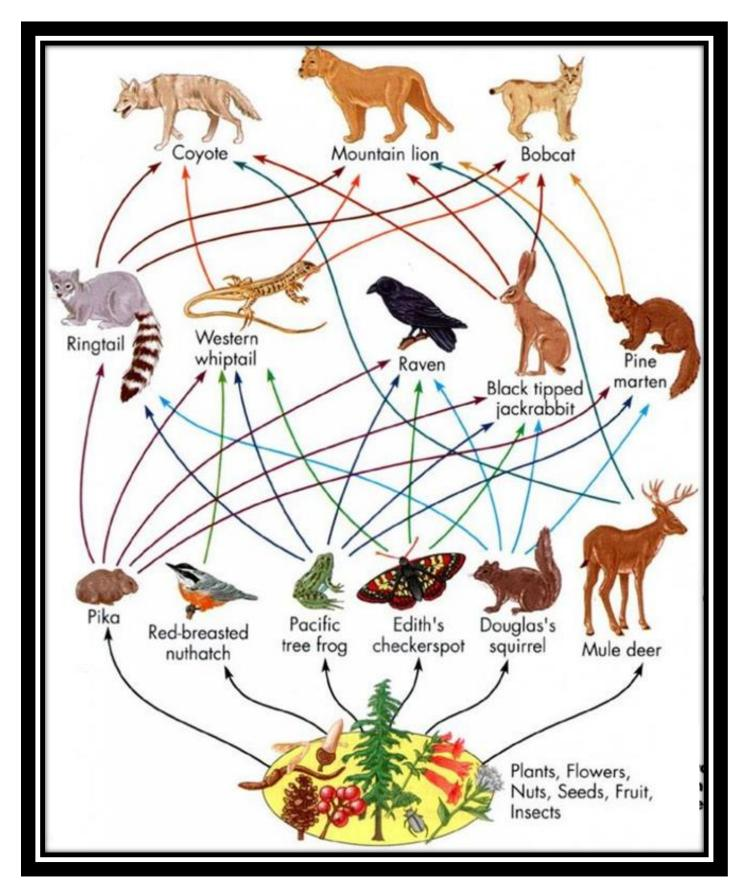


Name: BCCS-B	Week 32 Day 3 Date: RPI SIENA UNION
FOOD CHAINS:	3
Mar Arton	* 5 *

MY FOOD CHAIN:



FOOD WEB GAME:





Name:	
BCCS-E	3

Week 32 Day 4 Date: RPI SIENA UNION



DRAW IT OUT:

Directions: Watch the two videos clips from the movie, <u>The Lorax</u>. Draw a picture that illustrates what Thneedville looked like before and after deforestation.



After


WHY DO WE CUT DOWN TREES? WHAT DO THEY GIVE US?

Directions: Humans cut down trees because we use the wood for A LOT of reasons. Circle all of the items below that come from trees.



ECOSYSTEMS: ACTIVITY CUT PAGE

Directions: Rip this page right off the back of your packet. Cut out all of the living and nonliving organisms that we talked about today. Glue each organism to their correct ecosystem!



THE GREAT KAPOK TREE: ACTIVITY CUT PAGE

Directions: Rip this page right off the back of your packet. Cut out all of the characters that we met in our story today. Glue them next to the Kapok tree on page 4, and color your image neatly!

