


3rd Grade ESL Math Remote Learning Packet

Week 34







Dear Educator,

My signature is proof that I have reviewed my scholar's work and supported him to the best of my ability to complete all assignments.

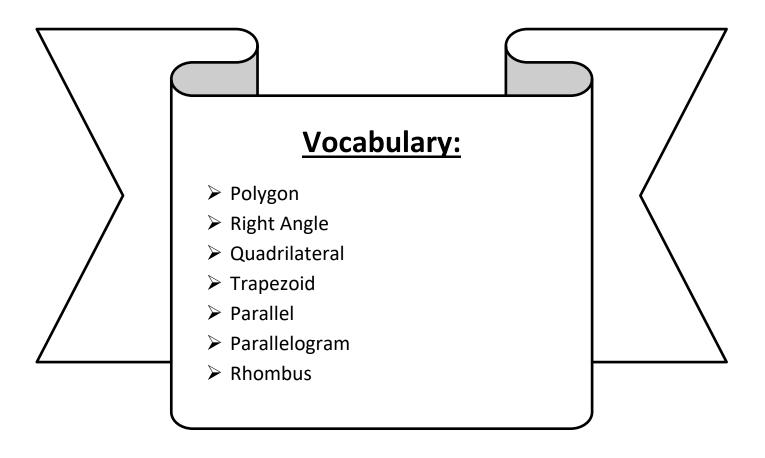
(Parent Signature)	(Date)

Parents please note that all academic packets are also available on our website at www.brighterchoice.org under the heading "Remote Learning." All academic packet assignments are mandatory and must be completed by all scholars.



LEQ: What are attributes of polygons?

Objective: I can analyze a polygon and list its attributes.



Name:	
-------	--

Week 34 Day 1 Date: _____

BCCS-B

Harvard

Yale

Princeton

Do Now:

Solids and Polygons

Write the name of each shape.

Word Bank

(You will not use all of the words)

Octa means 8
octagon
parallelogram
cylinder

Penta means 5 pentagon

triangle rectangular prism

hexagon square

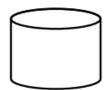
square cube rectangle

trapezoid sphere

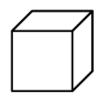
1.



2.



3.

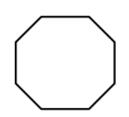


cube

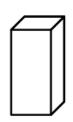
4.



5.

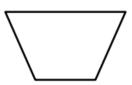


6.

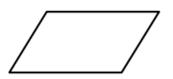


octagon

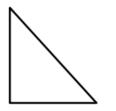
7.



8.

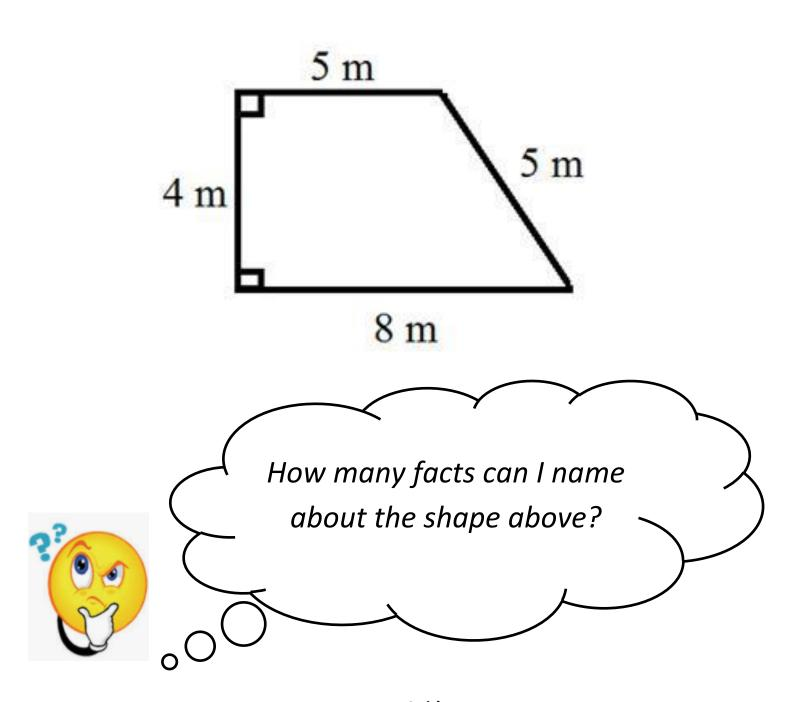


9.



Name:	Week 34 Day 1 Date:		
BCCS-B	Harvard	Yale	Princeton

Exploration:



4 sides

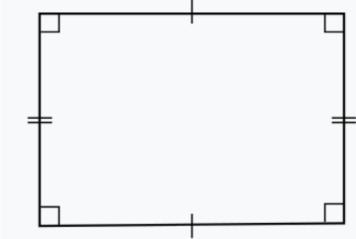
One pair of parallel lines

Two right angles

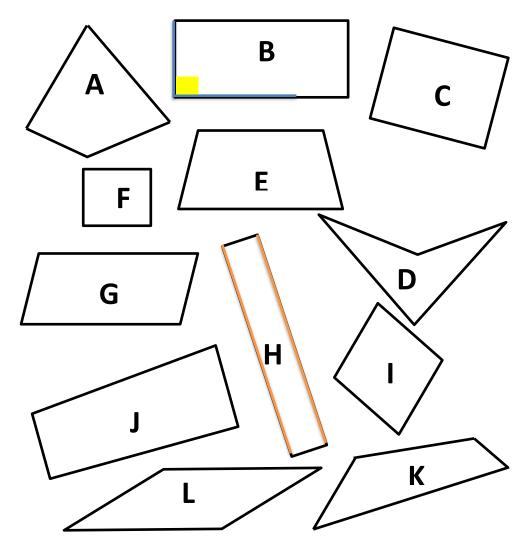
Quadrilateral

Name:		Week 34	Day 1 Date:		
BCCS-B				le	Princeton
Guided Notes:	Not	polygons	Poly	gons	
Α	is a flat	shape with stra	ight and clos	ed sides. Po	olygons with
4 sides are calle	d		A trape	ezoid, rhom	bus, square,
rectangle and _			are all exa	amples of qu	uadrilaterals
Trapezoid	Rhombus	Square	Rectangle	Parallelog	gram
A parallelogram	has 2 pairs of _		lin	es, or lines	that run
side by side opp	osite to one an	other. Some po	lygons have		

_____, or angles that form an L shape with 2 straight lines.



Input (My Turn):

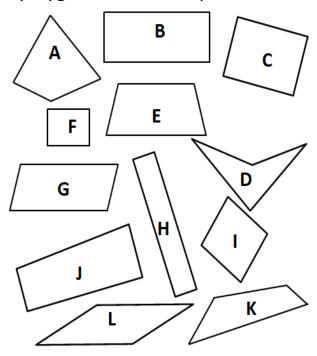


Right Angle(s)	Parallel Lines
B, C, F, J, H,	

Name:	Week 34 Day 1 Date:		
BCCS-B	Harvard	Yale	Princeton

Guided Practice (Our Turn):

True or False? All the polygons below are quadrilaterals: _____



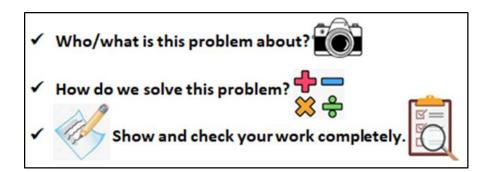
Attribute	Write the letters of the polygons in this group.	Sketch 1 polygon from the group.
2 Sets of Parallel Sides	Polygons: L	
4 Right Angles	Polygons: H	
4 Right Angles and 4 Equal Sides	Polygons:	

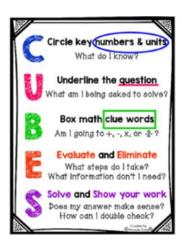
Name:	Week 34 Day 1 Date:		
BCCS-B	Harvard	Yale	Princeton

<u>Problem Set (Your Turn):</u>
Complete the chart by answering true or false.

Attribute	Polygon	True or False
Example: 3 Sides		True
4 Sides		
2 Sets of Parallel Sides		
4 Right Angles		false
Quadrilateral		

Name:	Week 34 Day 1 Date:		
BCCS-B	Harvard	Yale	Princeton

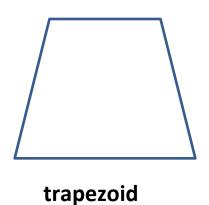




Application:

Jeremiah bets Prince that he can draw a trapezoid with 1 pair of parallel lines and 1 right angle. Prince says it's impossible because only square and rectangles can have right angles. Who is correct?

Use words and pictures to explain your thinking.



Nar	ne:		Week 34 Day	y 1 Date:	
ВСС	CS-B		Harvard		Princeton
Exit	:Ticket:				
Use	e the word ba	nk below to lis	st attributes to	describe each	polygon.
	Polygon	Right Angle	Quadrilate	ral Paral	lel
	Trap	ezoid Par	allelogram	Rhombus	
L					

BCCS-B

Harvard

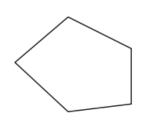
Yale

Princeton

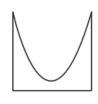
Homework:

Write whether each figure is a polygon or not a polygon.

1)



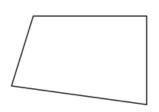
2)



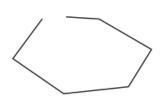
3)



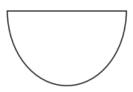
4)



5)

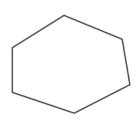


6)

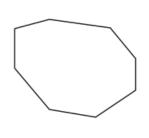


Yes

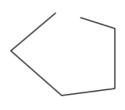




8)




9)

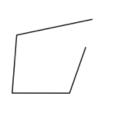


No

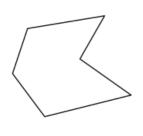
10)



11)



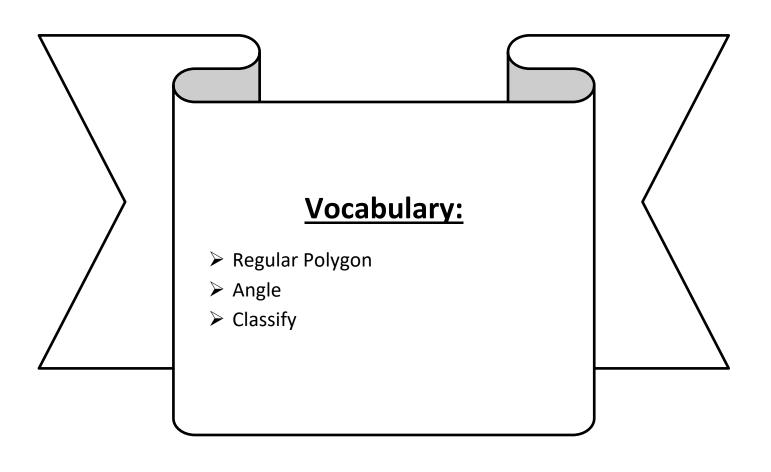
12)



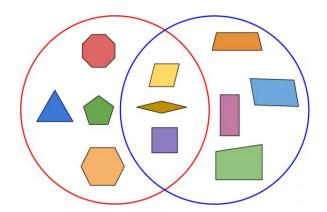


LEQ: How can I compare and classify polygons?

Objective: I can use shape attributes to compare and classify polygons.



Classify means to arrange in groups by a similarity



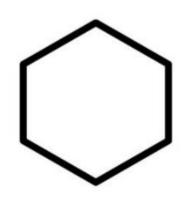
Name:	Week 34 Da	y 2 Date:	
BCCS-B	Harvard	Yale	Princeton
Do Now:	Quadrilateral	ls)	
		<u> </u>	
Square All sides are the same length; there are four right angles Rectange Rectange All sides are the same length; the same length the same length angles there are right angles	sides Two pairs of el and opposite parallel pength; sides four the	Rhombus Two pairs of Onl	Trapezoid y one pair of arallel sides
Write the name of each qua	drilateral.		
a.	b .	c .	
Rhombus			
d.	e.	f.	
g. How can you tell the diffe	erence between a parallelogr	am and a trapezoid	ś
h. How can you tell the diffe	erence between a square and	d a rhombus?	

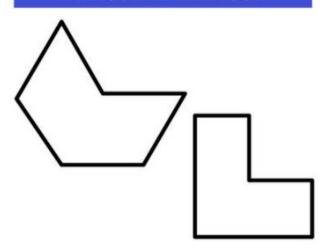
Exploration:






IRREGULAR HEXAGON





What is the difference between a regular hexagon and an irregular hexagon?



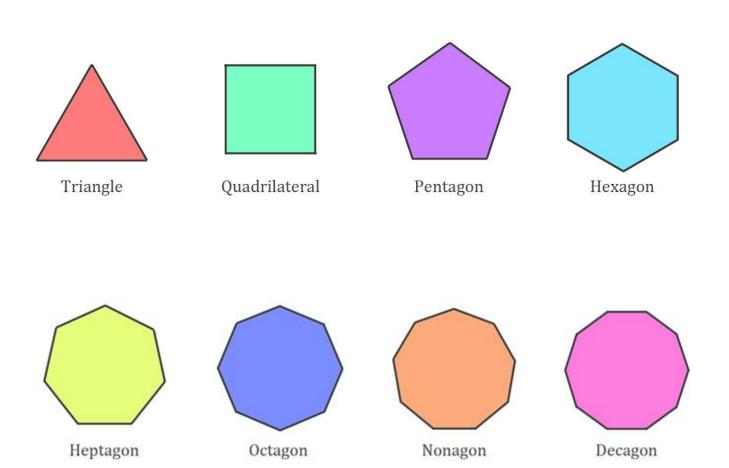
 The sides of a REGULAR hexagon are all the same length

Name:	Week 34 Day 2 Date:		
BCCS-B	Harvard	Yale	Princeton

Input (My Turn):

A _____ polygon is a polygon with all equal sides and all equal angles.

Let's label the sides for each polygon below:



Name:	Week 34 Day 2 Date:		
BCCS-B	Harvard	Yale	Princeton

Guided Practice (Our Turn):

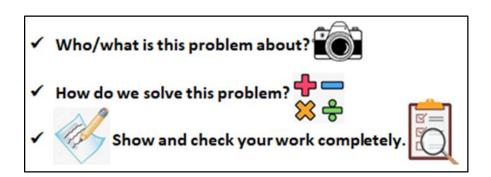
Polygon Name	Regular Polygon	Irregular Polygon
Pentagon		
Hexagon		
Octagon		

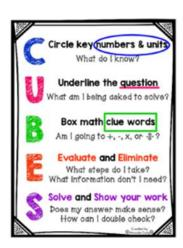
Name:	Week 34 Day 2 Date:		
BCCS-B	Harvard	Yale	Princeton

Problem Set (Your Turn):

Polygon Name	Regular Polygon	Irregular Polygon

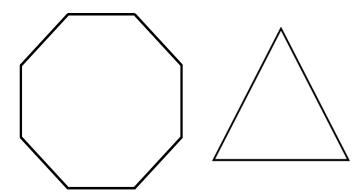
Name:	Week 34 Day 2 Date:		
BCCS-B	Harvard	Yale	Princeton





Application:

The two polygons below are regular polygons. How are these polygons the same? How are they different?



These polygons	are the

Exit Ticket:

BCCS-B

Josiah draws the polygon below.



1. Is Josiah's polygon a regular polygon? Explain how you know.

2. How many right angles does his polygon have? Circle the right angles on his polygon.

Josiah's polygon has ____ right angles

3. How many sets of parallel lines does his polygon have? Mark them.

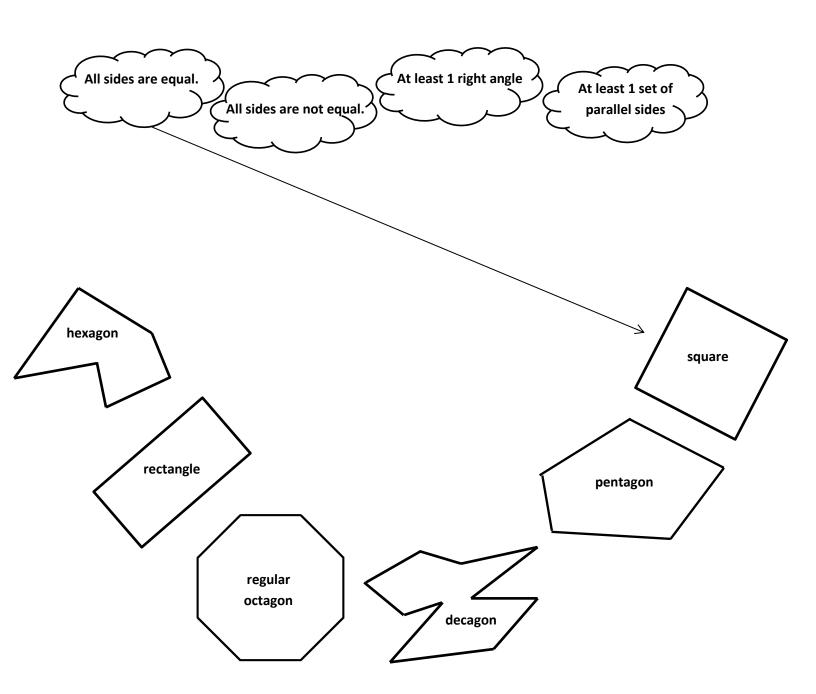
Josiah's polygon has _____ sets of parallel lines

4. What is the name of Josiah's polygon?

Name:	Week 34 Day 2 Date:			
BCCS-B	Harvard	Yale	Princeton	

Homework:

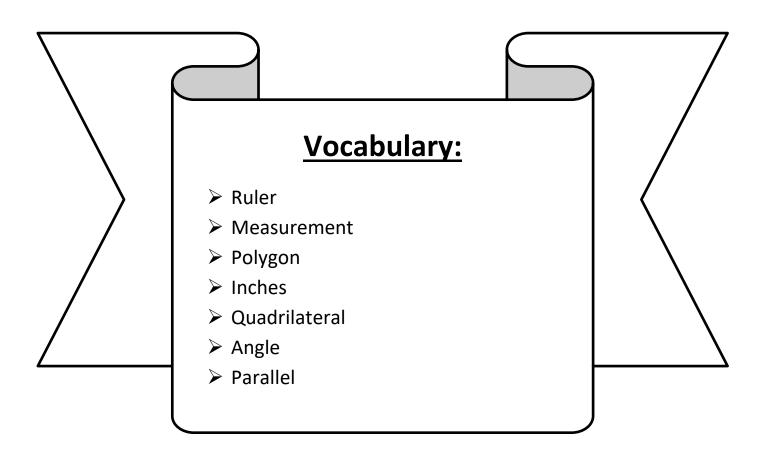
Match the polygons with their appropriate clouds. <u>A polygon can match to more than 1 cloud.</u>





LEQ: How can I solve word problems about polygons?


Objective: I can draw polygons with specified attributes to solve problems.



Name:		Week 34 Day	3 Date:	
BCCS-B		Harvard	Yale	Princeton
Do Now:		Quadrilaterals		
)	
Match the	e quadrilateral with its defir	lition.		
b 1.	All sides are the same le There are four right angl		a. Para	allelogram
2.	There is only one pair of	parallel sides.	b	□ Rectangle
3.	Opposite sides are para same length. There are		c	Trapezoid
4.	There are two pairs of po All sides are the same le		d .	nombus
5.	There are two pairs of opsides.	oposite parallel	e.	Square
6. List two	o ways a rectangle and sq	Jare are alike and one w	vay in which they ar	e different.


Name:	Week 34 Day 3 Date:		
BCCS-B	Harvard	Yale	Princeton

Exploration:



Ms. Sherman says the pencil above measures 9 inches.





Name:	Week 34 Day 3 Date:		
BCCS-B	Harvard	Yale	Princeton

Input (My Turn):

1. Draw a quadrilateral with 4 equal sides measuring 3 inches each. Label all sides

2. Draw a triangle with 1 right angle and 2 sides measuring 2 inches each.

Name:	Week 34 Day 3 Date:			
BCCS-B	Harvard	Yale	Princeton	

Guided Practice (Our Turn):

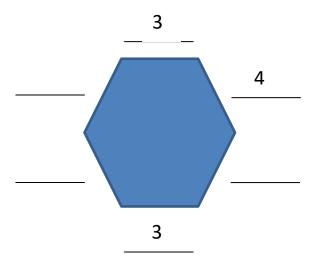
3. Draw a quadrilateral with <u>only</u> 1 set of parallel sides, no right angles, and the longest side measuring 4 inches.

4. Zaymir says that he drew a polygon with 2 sides and 2 angles. Can Zaymir be correct? Use pictures to help you explain your answer.

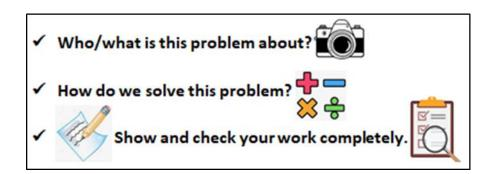
Name:	Week 34 Day 3 Date:			
BCCS-B	Harvard	Yale	Princeton	

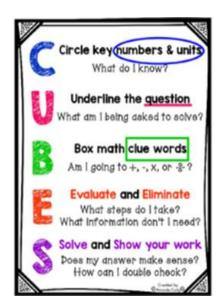
Problem Set (Your Turn):

5. Draw a **hexagon** with 2 sides measuring 3 inches and 4 sides measuring 4 inches. Label all sides.



Name: _____ Week 34 Day 3 Date: _____ BCCS-B Harvard Yale Princeton





Application:

Mrs. Page describes her shape. She says it has 3 equal sides that are each 4 centimeters in length. It has no right angles. Do your best to draw Mrs. Page's shape, and label the side lengths.

Name:	Week 34 Day 3 Date:			
BCCS-B	Harvard	Yale	Princeton	

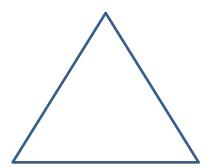
Exit Ticket:

Use a ruler to help you draw a shape that matches the attributes of Cameron's shape. Label your drawing to explain your thinking. Cameron's shape has:

- 4 right angles
- 2 sets of parallel sides
- 2 sides measure 2 inches each
- 2 sides measure 5 inches each.

Homework:

1. Draw a triangle that has no right angles.



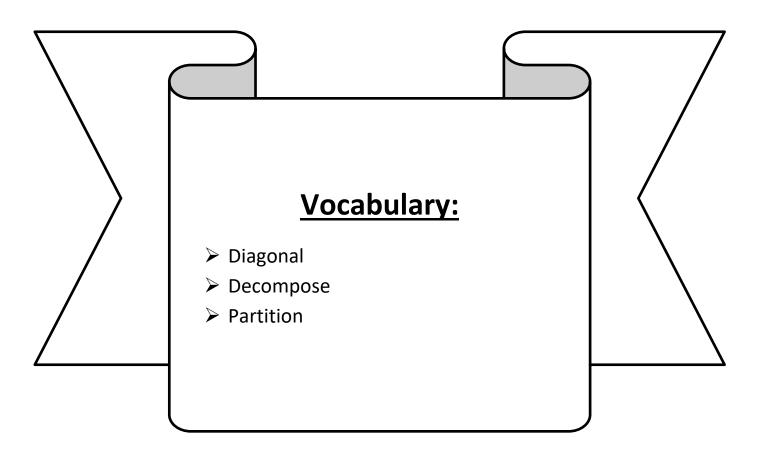
2. Draw two different quadrilaterals that have 4 right angles.

3. Draw a quadrilateral with only 1 paid of parallel lines.



LEQ: How can I observe relationships between shapes?

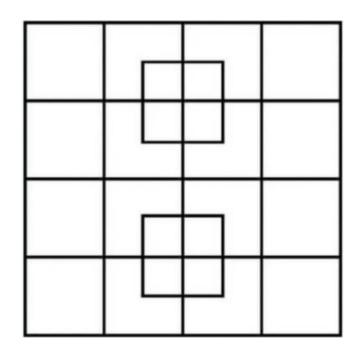
Objective: I can decompose a square to create other shapes to observe the relationships between shapes.

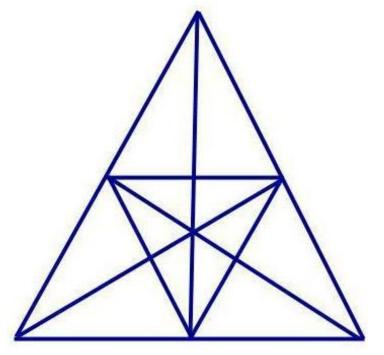


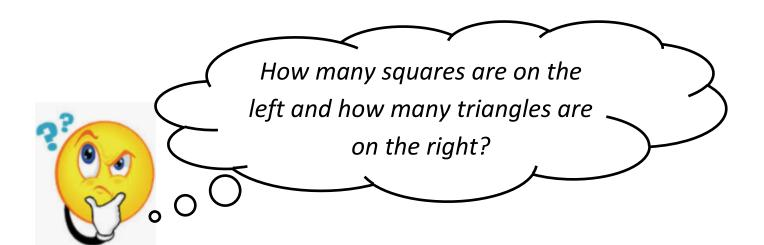
Name:	We	Week 34 Day 4 Date:			
BCCS-B	На	irvard	Yale	Princeton	
Do Now:			\		
	Poly	gons)		
		number o	name: parallelog f sides: 4 arallel sides: 2 f right angles: 0	ram	
Fill in the blanks for each p	olygon.				
polygon name: number of sides: pairs of parallel sides number of right ang	s:	number pairs of	name: of sides: parallel sides: of right angles: _		
polygon name: number of sides: pairs of parallel sides number of right ang	s:	number pairs of	name: of sides: parallel sides: of right angles: _		
polygon name: number of sides:			name: of sides:		
pairs of parallel side: number of right ang			parallel sides: of right angles:		

Name:	Week 34 Day 4 Date:			
RCCS-R	Harvard	Yale	Princeton	

Exploration:



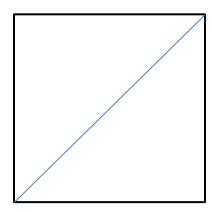




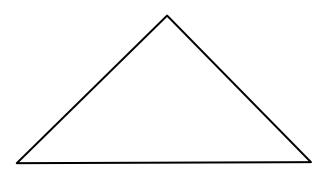
Name:	Week 34 Day 4 Date:		
BCCS-B	Harvard	Yale	Princeton

Input (My Turn):

1. Draw a line to divide the square below into 2 equal triangles. Draw and name the two shapes you created.




2. Draw a horizontal line across the middle of the triangle below. Draw and name the two shapes you created.



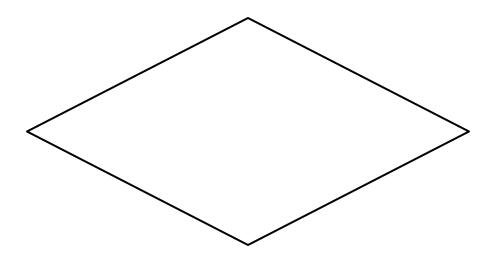
Name:	Week 34 Day 4 Date:		
BCCS-B	Harvard	Yale	Princeton

Guided Practice (Our Turn):

3. Draw 2 vertical lines to create 3 shapes with right angles. Label the right angles.

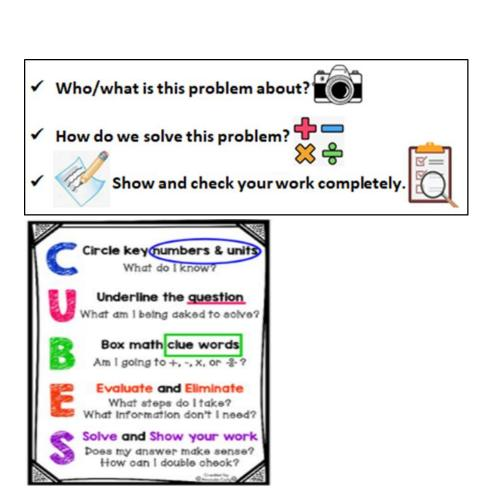


4. Draw 1 line to divide the quadrilateral below into 1 pentagon and 1 triangle.



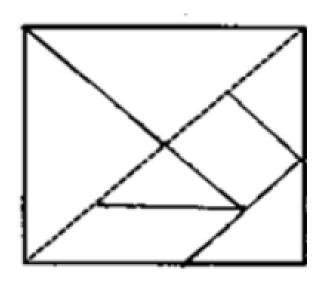
Name:	Week 34 Day	Week 34 Day 4 Date:		
BCCS-B	Harvard			
Problem Set (Your Turn):				
5. Draw 2 lines to divide the	e square below into 1 re	ctangle and 2 tr	iangles with	
right angles.				

Name: _____ Week 34 Day 4 Date: _____ BCCS-B Harvard Yale Princeton



Application:

Ms. Maisenbacher says that there are 5 triangles in the shape below. Mrs. Mercado says there are 6. Who is correct? Why?



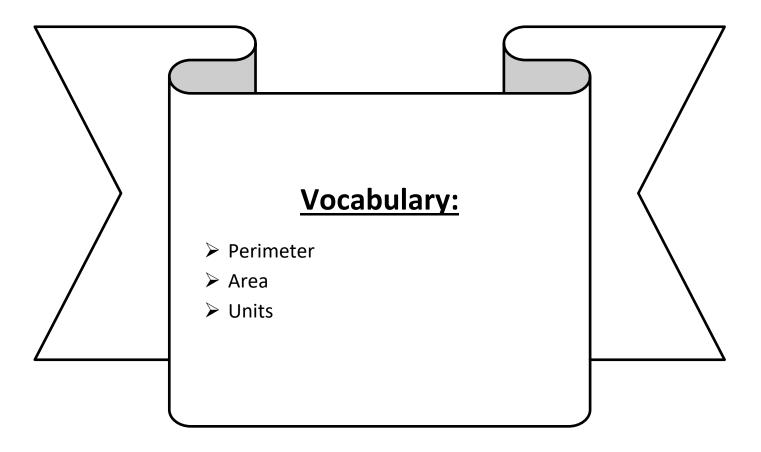
Name:	Week 34 D	ay 4 Date:	
BCCS-B	Harvard	Yale	Princeton
Exit Ticket:			
Add two triangles to th right angles.	e shape below to make it	have 2 pairs of p	arallel lines and 4
Draw 4 lines to divide t	he square below into 8 e	qual triangles.	
		quar arang.	

Name:	Week 34 Day	Week 34 Day 4 Date:		
BCCS-B	Harvard	Yale	Princeton	
Homework:				
Draw 1 line to create 2 copies of	Mrs. Blomgren's n	nystery polygon		
Clues:				
 EXACTLY 2 right angles EXACTLY 1 pair of parallel Irregular quadrilateral Hint: The line you draw shows		etely horizont	al or vertical.	



LEQ: What is perimeter and how is it different from area?

Objective: I can follow a set of rules and trace a shape to understand its perimeter.



Harvard

Yale


Princeton

Do Now:


Area

Area is the number of square units that will fit inside a figure.

The area of this figure is 4 square units.




(1)



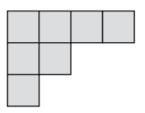



3

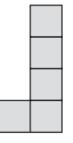


12 square units Area = _____


4




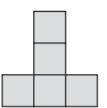




Area = Area =







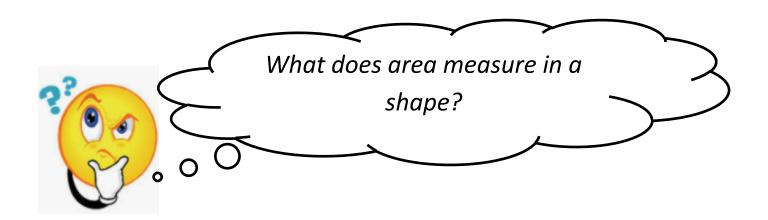
Area = _____ Area = ____ Area = ____

Name:	Week 34 Day 5 Date:		
BCCS-B	Harvard	Yale	Princeton

Exploration:



The area of Mrs. Page's pool floor is 360 square feet. She wants to put a fence around the pool to keep it safe. Her daughter Maggie tells her to buy 360 feet of fencing. Do you agree or disagree with Maggie? Why?




Name:	We	ek 34 Day 5	5 Date:	
BCCS-B		rvard	Yale	Princeton
Input (My Turn)	• <u>•</u>			
While area meas	sures the amount of space	e inside a sl	nape, a shape'	S
<u>perimeter</u>	tells us	the distanc	e around it.	
Let's trace the p	art of the shape that show	ws the perir	meter and sha	de in the part of
the shape that s	hows the area.			
4 ft				
	6 ft			
		I		
Area		Perimeter		

Guided Practice (Our Turn):



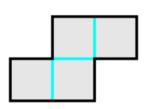
a.





P= cm

d.



A = ____ sq cm

P= ____ cm



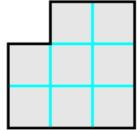
b.



A = ____ sq cm

P= ____ cm

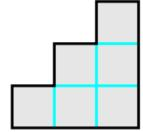
e.



A = ____ sq cm

P= ____ cm

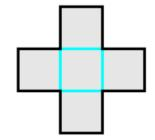
c.



A = ____ sq cm

P= ____ cm

f.



A = ____ sq cm

P = ____ cm

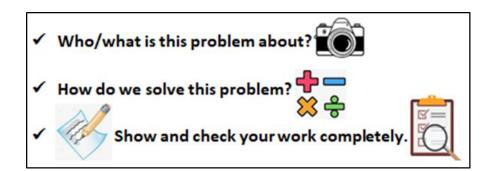
Name:	Week 34 Day 5 Date:		
BCCS-B	Harvard	Yale	Princeton

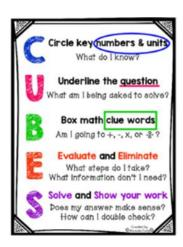
Problem Set (Your Turn):

Find the area and perimeter of each rectangle below.

Shape	Area (square inches)	Perimeter (inches)
5 in 12 in		
4 in 5 in		
7 in 5 in		

Name:	Week 34 Day 5 Date:		
BCCS-B	Harvard	Yale	Princeton





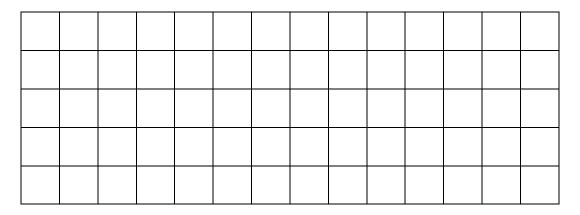
Application:

Mic'Ky wants to start a garden in our school. His garden will measure 8 feet by 6 feet. Sai'Ziere thinks Mic'Ky should buy 48 feet of fencing. Kenny thinks he should buy 28 feet of fencing. Who is correct? Show your thinking.

Name:	Week 34 Day 5 Date:		
BCCS-B	Harvard	Yale	Princeton

Exit Ticket:

Draw a rectangle with an area of 18 square units on the grid below.



- a. Shade in the area.
- b. Label the side lengths
- c. Find the perimeter




Name	

3rd Grade ESL Math Remote Learning Packet

Week 35







Dear Educator,

My signature is proof that I have reviewed my scholar's work and supported him to the best of my ability to complete all assignments.

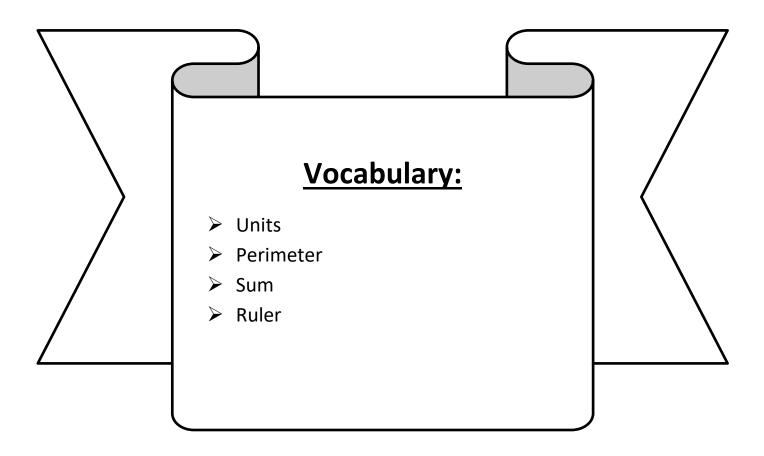
(Parent Signature)	(Date)

Parents please note that all academic packets are also available on our website at www.brighterchoice.org under the heading "Remote Learning." All academic packet assignments are mandatory and must be completed by all scholars.



LEQ: How can I find the length of a shape's side to find its perimeter?

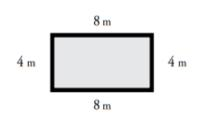
Objective: I can use a ruler to measure all sides and add the side lengths to find its perimeter.



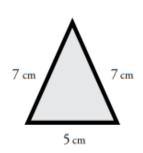
Do Now:

Find the perimeter of each polygon.

a.

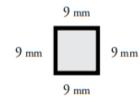


b.



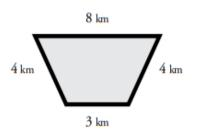
c.

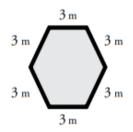
Yale



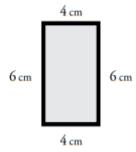
Perimeter = _____ Perimeter = _____ Perimeter = _____

d.





f.

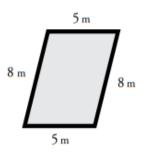


Perimeter = _____


Perimeter = _____

Perimeter = ____

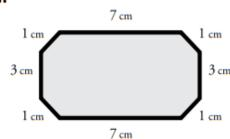
g.



h.



i.




Perimeter = _____ Perimeter = _____

Perimeter = ____

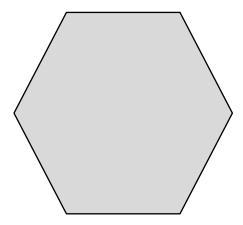
Input (My Turn):

BCCS-B

Measure and label the side lengths of the shapes below in centimeters. Then, find the perimeter of each shape.



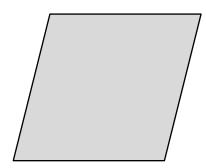
Perimeter = _____ cm



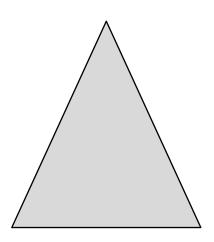
Perimeter = _____ cm

Guided Practice (Our Turn):

Measure and label the side lengths of the shapes below in centimeters. Then, find the perimeter of each shape.



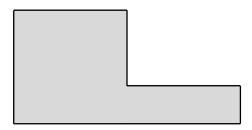
Perimeter = _____ cm



Perimeter = _____ cm


Problem Set (Your Turn):

Measure and label the side lengths of the shapes below in centimeters. Then, find the perimeter of each shape.



Perimeter = _____

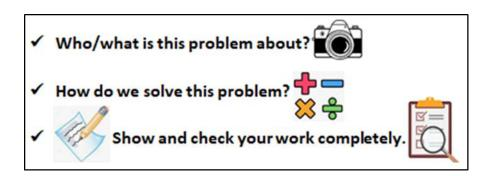
= ____ cm

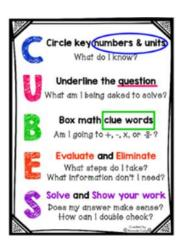


Perimeter = _____

= ____ cm

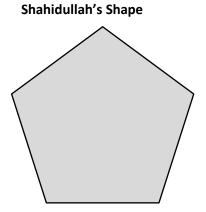
Name:	Week 35 Day 1 Date:			
BCCS-B	Harvard	Yale	Princeton	

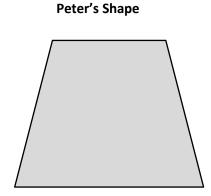




Application:

Shahidullah and Peter draw the shapes shown below. Measure and label the side lengths in centimeters. Whose shape has a greater perimeter? How do you know?






Name:				

Week 35 Day 1 Date: ______ Harvard Yale Princeton

BCCS-B

Exit Ticket:

Measure and label the side lengths of the shape below in centimeters. Then, find the perimeter.



Perimeter = _____ cm

Name: BCCS-B

Week 35 Day 1 Date:

Harvard

Yale

Princeton

Homework:

Add side lengths to find the perimeter.

1)

9 cm

2)

6 in

3 cm

3 cm

4 in

9 cm

Perimeter = _____

Perimeter = _____ in

3)

7 ft

4)

10 m

7 ft

4 m

Perimeter = ____ m

5)

Perimeter = ____ ft

6)

20 cm

8 m

7 m

20 cm

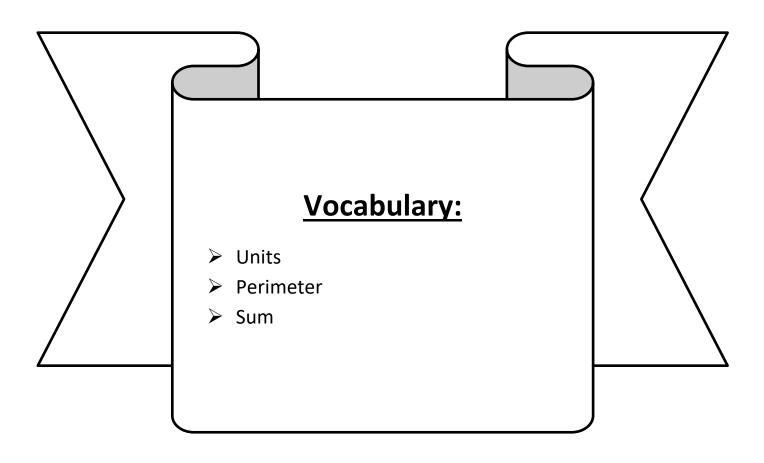
Perimeter = _____ m

Perimeter = cm



LEQ: How can I explore perimeter as an attribute of plane figures and solve problems?

Objective: I can add side lengths of any given shape to explore perimeter as an attribute of plane figures and solve problems.



Name:			

Week 35 Day 2 Date: _______

Harvard Yale Princeton

Do Now:

BCCS-B

Mrs. Mclean wants to put a fence around her back yard. Should she find the area or the perimeter? Find the area and the perimeter of her back yard.



10 Feet

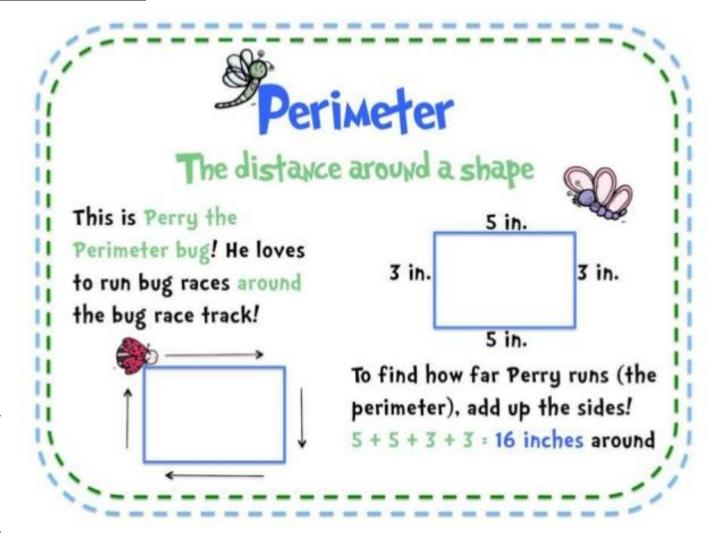
8 Feet

Area: ______ square ft

Perimeter: _____ ft

Name:	Week 35 Day 2 Date:		
BCCS-B	Harvard	Yale	Princeton

Input (My Turn):



While the area of a shape is the space that's inside in square units, a shape's

______ is the distance around it in the given unit. To find

the perimeter of a square with a side length of 4 inches, I would add 4 inches + 4 inches + 4 inches to get a perimeter of _____ inches.

Name:	 	
BCCS-B		

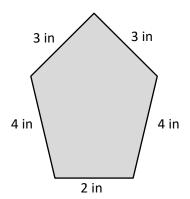
Week 35 Day 2 Date: ____ Harvard

Yale

Princeton

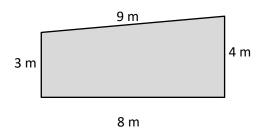
Input (My Turn):

Name each irregular polygon. Then write an equation to find its perimeter in the given unit.

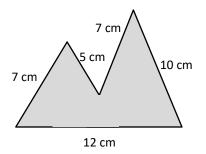



Hexagon

$$3 + 3 + 4 + 4 + 2 = 16$$
 inches





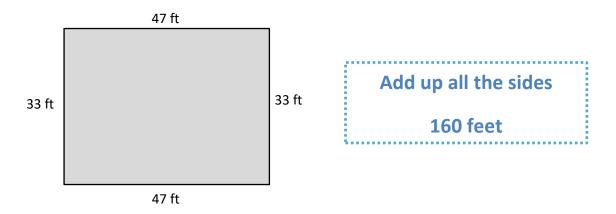




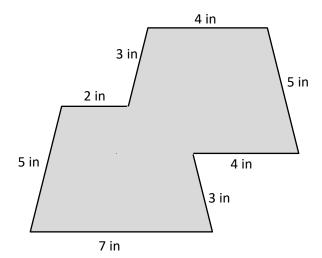
Name:	Week 35 Day 2 Date:			
BCCS-B	Harvard	Yale	Princeton	

Guided Practice (Our Turn):

1. Justin's rectangular garden is 33 feet long and 47 feet wide. What is the perimeter of Justin's garden?



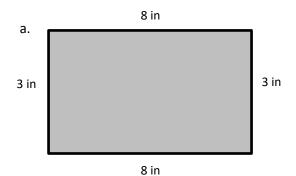
2. What is the area of the shape below?

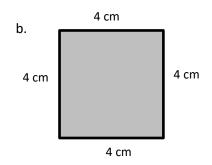


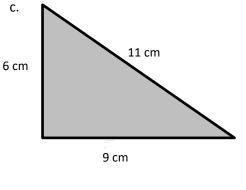
Harvard

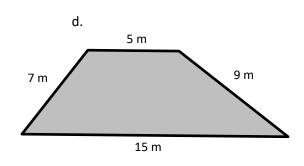
Problem Set (Your Turn):

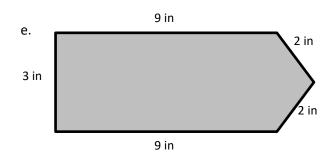
1. Find the perimeter of the following shapes.



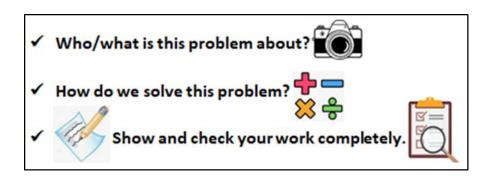


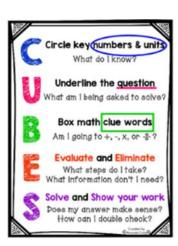






Name:	Week 35 Day 2 Date:			
BCCS-B	Harvard	Yale	Princeton	





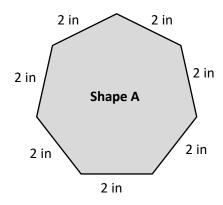
Application:

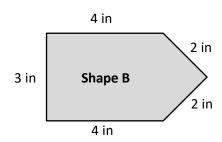
Messiah's mystery shape has a perimeter of 22 inches and an area of 18 square inches. Draw his shape below and label the side lengths.

Name:	Week 35 Day 2 Date:			
BCCS-B	Harvard	Yale	Princeton	

Exit Ticket:

Which shape below has the greater perimeter? Show your thinking.

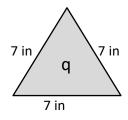




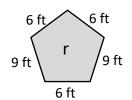
Name: _____ Week 35 Day 2 Date: _____ BCCS-B Harvard Yale Princeton

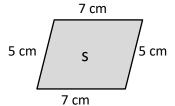
Homework:

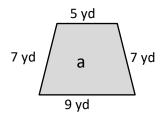
Find the perimeters of the shapes below. Include the units in your equations. Match the letter inside each shape to its perimeter to solve the riddle. The first one has been done for you.

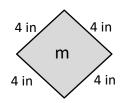


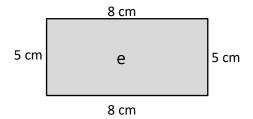
P = 7 in + 7 in + 7 in

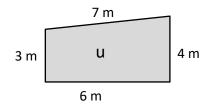


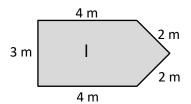












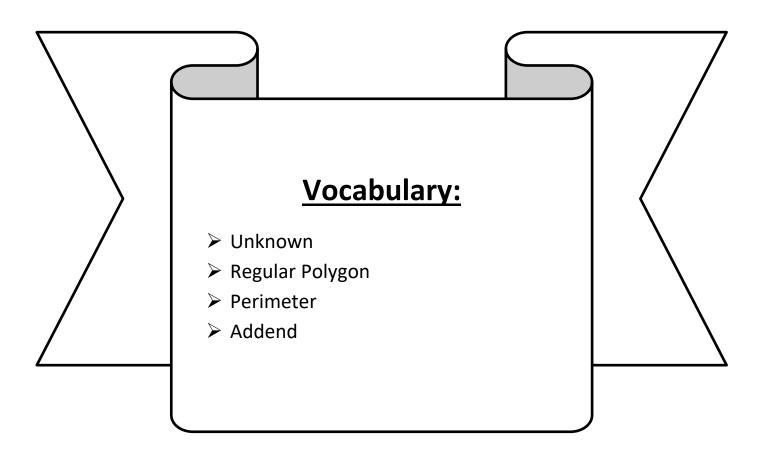
What kind of meals do math teachers eat?





LEQ: How I can I determine the perimeter of regular polygons and rectangles when whole number measurements are unknown?

Objective: I can apply the rules about regular polygons to determine the perimeter with unknown measurements.

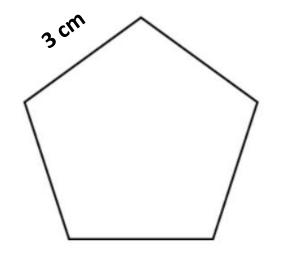


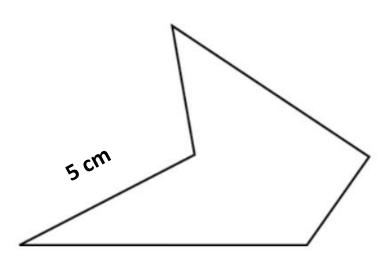
Name:	Week 35 Day 3 Date:			
BCCS-B	Harvard	Yale	Princeton	

Exploration:

Regular Pentagon

Irregular Pentagon





Do I have enough information to find the perimeter of each pentagon?

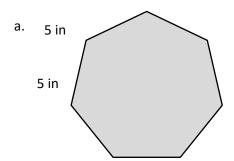


Input (My Turn):

Regular polygons have equal ______and angles, so you only need the

measurement of one side to find the perimeter of the entire shape.

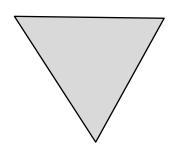
1. Label the unknown side lengths of the regular shapes below. Then, find the perimeter of each shape.



Perimeter = _____ in

Addition	Multiplication
5+5+5+5+5+5+5	5 x 7 =

b.



7 ft

Perimeter = _____ ft

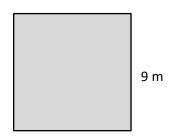
Addition	Multiplication

Name:		 	
BCCS-B			

Guided Practice (Our Turn):

1. Label the unknown side lengths of the regular shapes below. Then, find the perimeter of each shape.

c.

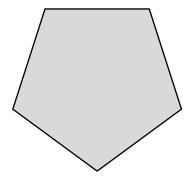


Perimeter = _____ m

Addition	Multiplication
	9 x 4 =

d.



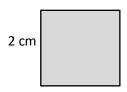


Perimeter = _____ in

Addition	Multiplication

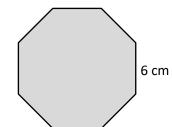
Problem Set (Your Turn):

1. Label the unknown side lengths of the square below. Then, find the perimeter of the square.



Perimeter = ____ cm

2. David draws a regular octagon and labels a side length as shown below. Find the perimeter of David's octagon.



------ + ------ + ------- =

Name: _____

Week 35 Day 3 Date:

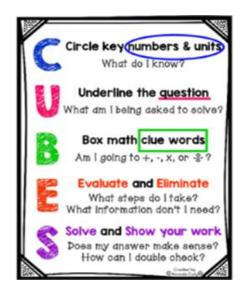
BCCS-B

Harvard

Yale

Princeton

✓ Who/what is this problem about?
 ✓ How do we solve this problem?
 ✓ Show and check your work completely.



Application:

Mr. Thompson draws a regular hexagon on the board. One of the sides measures 4 centimeters. Gaius and Xaiden find the perimeter. Their work is shown below. Whose work is correct? Explain your answer.

Gaius's Work

Perimeter = 4 cm + 4 cm

Perimeter = 24 cm

Xaiden's Work

Perimeter = 6×4 cm

Perimeter = 24 cm

<u>When I</u>	<u>look at</u>	<u>: both</u>	math	proble	<u>ms I (</u>	<u>can</u>	<u>see</u>
				•			

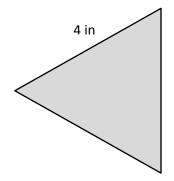
Yale

Princeton

Exit Ticket:

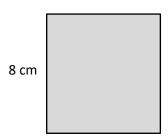
Label the unknown side lengths of the regular shapes below. Then, find the perimeter of each shape.

a.



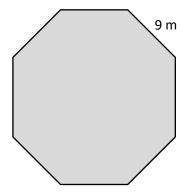
Perimeter = _____ in

b.



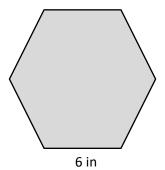
Perimeter = _____ cm

c.



Perimeter = _____ m

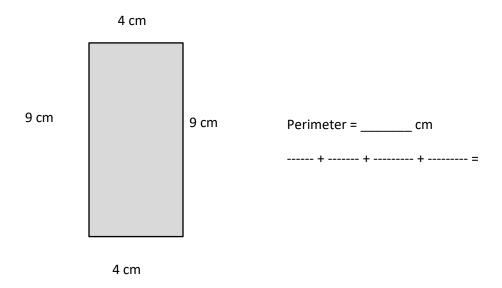
d.



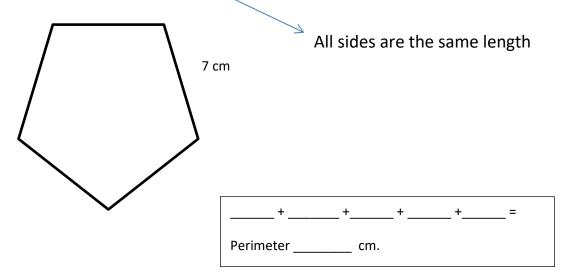
Perimeter = _____ in

Homework:

1. Label the unknown side lengths of the rectangle below. Then, find the perimeter of the rectangle.



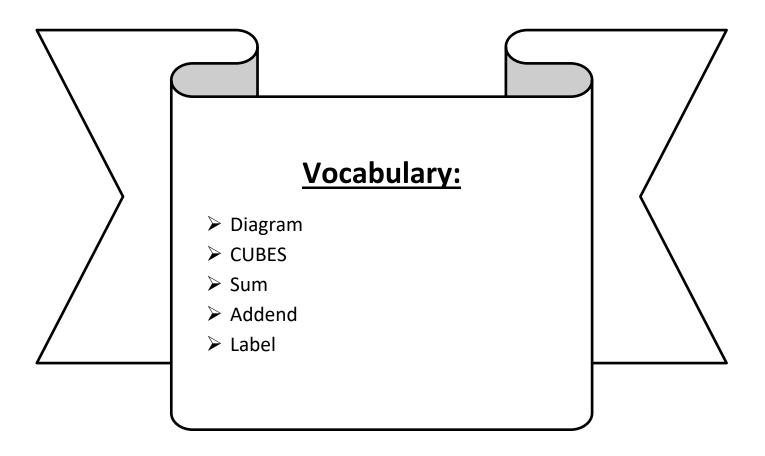
2. Bari draws a regular pentagon and labels a side length as shown below. Find the perimeter of Bari's pentagon.





LEQ: How can I find the perimeter of a polygon without a diagram?

Objective: I can use side lengths and apply rules to draw polygons and find their perimeter.



Name:			

Week 35 Day 4 Date: _______

Harvard Yale Princeton

Exploration:

BCCS-B

A rectangular garden has a perimeter of 180 feet.

The north side of the garden is 40 feet.

What is the length of the east side of the garden?

Show your work.

?



40 ft

?

When all sides are added, it must equal 180 ft



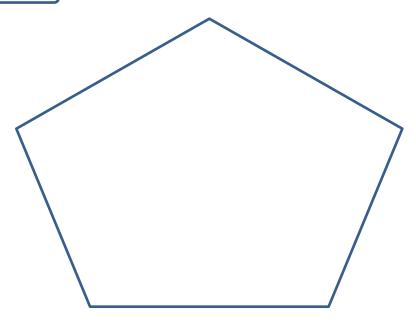
answer: _____

Name:	Week 35 Day		
BCCS-B	Harvard	Yale	Princeton

Input (My Turn):

1. Mrs. Mercado put a border around a 5-foot by 6-foot rectangular bulletin board. How many feet of border did Mrs. Mercado use?

2. Dayshawn built a model of the Pentagon for a social studies project. He made each outside wall 33 centimeters long. What is the perimeter of Dayshawn's model pentagon?




Name:BCCS-B	Week 35 Day 4 D	Date: Yale	Princeton
Guided Practice (Our Turn):	Tidi vara	raic	Timecton
3. The Jackson family plants a rectangular of fencing do they need to put a fence arc		getable garden.	How many yards
4. Ms. Moise ropes off a square section of the square measures 9 yards. What is the	-		-

Name:	Week 35 Day 4 Date:			
BCCS-B	Harvard	Yale	Princeton	

Problem Set (Your Turn):

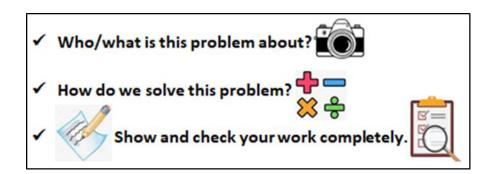
5. Mr. Moore paints a 5-pointed star on his bedroom wall. Each side of the star is 18 inches long. What is the perimeter of the star?

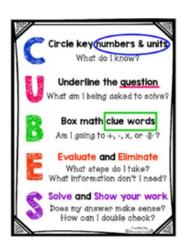


There are 10 sides.

6. The soccer team jogs around the outside of the soccer field twice to warm up. The rectangular field measures 60 yards by 100 yards. What is the total number of yards the team jogs?

Name:	Week 35 Day 4 Date:			
BCCS-B	Harvard	Yale	Princeton	





Application:

Gionni glues a ribbon border around the edges of a 5-inch by 8-inch picture to create a frame. What is the total length of ribbon Gionni uses?

Name:	Week 35 Day 4 Date:		
BCCS-B	Harvard	Yale	Princeton

Exit Ticket:

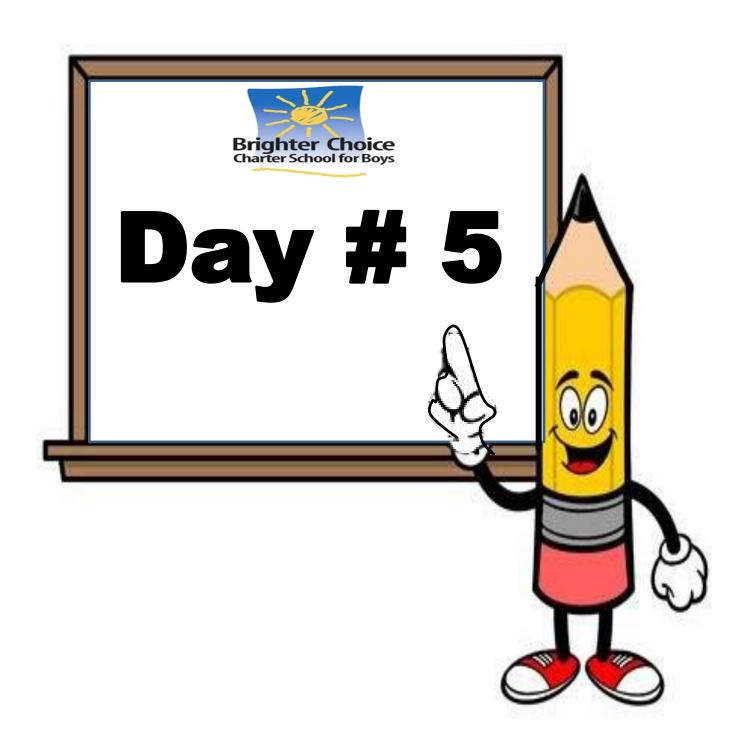
Saad uses 6 sticks to make a hexagon. Each stick is 6 inches long. What is the perimeter of Saad's hexagon?

Name:	Week 35 Day 4 Date:		
BCCS-B	Harvard	Yale	Princeton

Homework: 8 sides

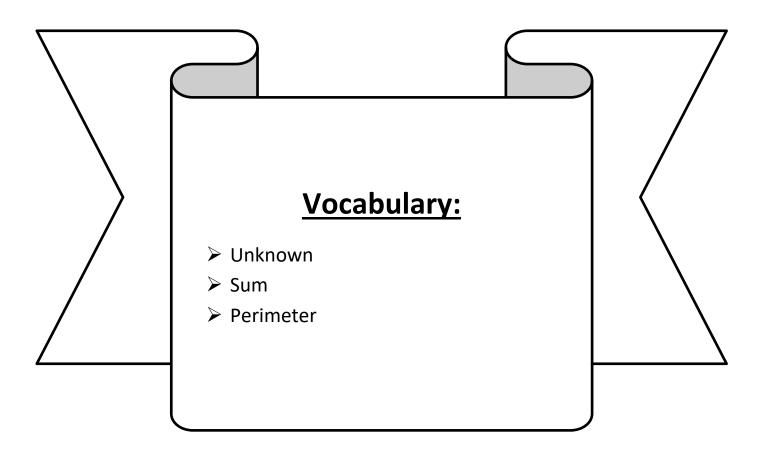
1. A building at Siena College has a room shaped like a regular octagon The length of each side of the room is 5 feet. What is the perimeter of this room?

2. Ahmed fences in a rectangular area for his dog to play in the backyard. The area measures 35 yards by 45 yards. What is the total length of fence that Ahmed uses?



LEQ: How can I use all four operations to solve problems involving perimeter and unknown measurements?

Objective: I can mark up the question and label all sides to solve problems involving perimeter and unknown measurements.

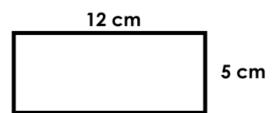


Harvard

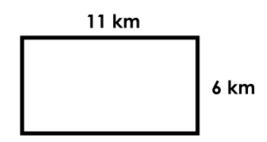
Do Now:

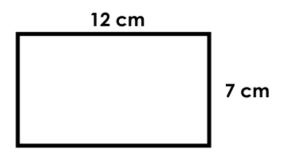
BCCS-B

Find the area and perimeter of each rectangle.



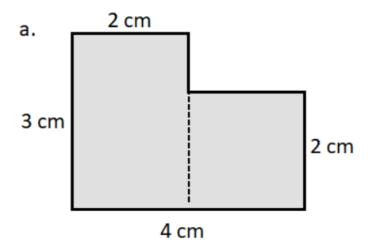
9 m	_
	3 m

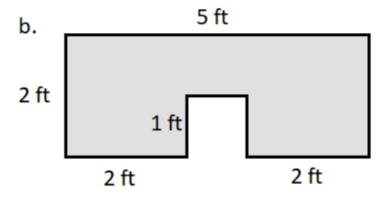




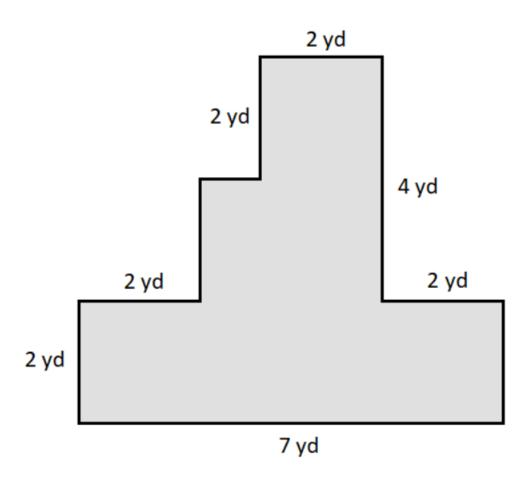
Input (My Turn):

1. The shapes below are made up of rectangles. Label the unknown side lengths. Then, write and solve an equation to find the perimeter of each shape.





Guided Practice (Our Turn):

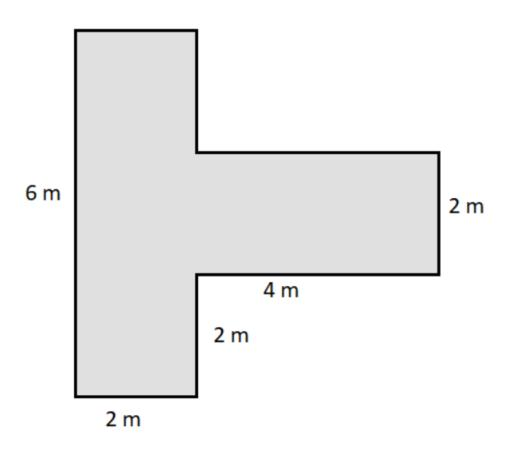


P = _____

Name:		
BCCS-B		

Week 35 Day 5 Date: ______ Harvard Yale Princeton

Problem Set (Your Turn):



P =

Exit Ticket:

1. The shapes below are made up of rectangles. Label the unknown side lengths. Then, write and solve an equation to find the perimeter of each shape.

7 m a. 2 m

4 m

8 cm b. 6 cm 3 cm 2 cm

P =

P =

2 cm