



1st Grade Modified ELA Remote Learning Packet

Week 38








Dear Educator,

My signature is proof that I have reviewed my scholar's work and supported him to the best of my ability to complete all assignments.

(Parent Signature)	(Parent	Signature)
--------------------	---------	------------

(Date)

Parents please note that all academic packets are also available on our website at <u>www.brighterchoice.org</u> under the heading "Remote Learning." All academic packet assignments are mandatory and must be completed by all scholars.



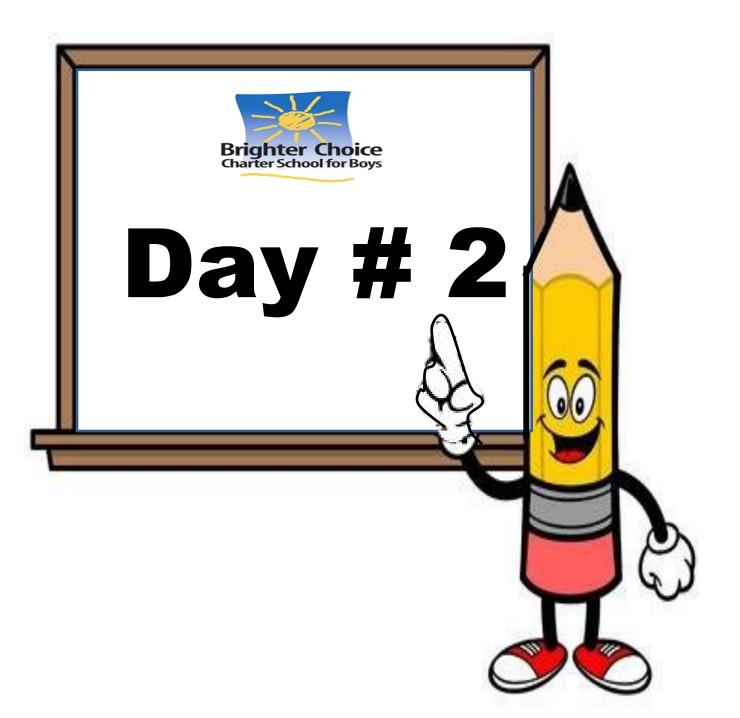
Name:	Week 38 Day 1 Date:
BCCS-B	RPI SIENA UNION

Fairy Tales (D9.W1.L1) Exit Ticket

1. Circle the image of the spinning wheel and spindle.		
2. Who created the curse for sleeping	beauty?	
a. the evil witch	b. the 13 th fairy	
3. What happened when Sleeping Bear	uty pricked her finger?	
When Sleeping beauty pricked her finger		
·		

Name:	Week 38 Day 1 Date:
BCCS-B	RPI SIENA UNION

Fairy Tales (D9.W1.L1) Homework		
The MazeA worm named Wade went on arace. The race was in a maze! Hestarted at the gate. Wade was scared he would belate. He went as fast as he could. When he got to		
the end, an apple was his fate. "I did not want an		
apple. I wanted a cake! Is there a way I can		
trade?" 😳 😳 😳		
① What was the worm's name? ② What was Wade's fate?		
③ What did Wade want instead of the apple?		



Name:	Week 38 Day 2 Date:
BCCS-B	RPI SIENA UNION

Fairy Tales (D9.W1.L2) Exit Ticket

1. What is a problem within a story?	
a. what goes wrong in a story (a challenge/obstacle) b. setting	
2. What is a solution within a story?	
a. what goes wrong in a story (a challenge/obstacle) b. how the problem is fixed/solved	
3. Name 1 problem that one of the pigs faced within the story and how they found a solution.	
Problem:	
One problem the pigs faces was	
	-
Solution:	
The pigs found a solution by	

Name:	Week 38 Day 2 Date:
BCCS-B	RPI SIENA UNION

Fairy Tales (D9.W1.L2) Homework

My Five Friends

I have five nice friends. We like to play. We ride our bikes all the time. We go down the slide. Sometimes we like to hide. Sometimes we fly our kites in the sky. Playing with them makes me smile. I just love these friends of mine.

 $oldsymbol{1}$) How many friends does the author have?

2) What are two things the friends like to do?

 (\mathbf{c})



Name:	Week 38 Day 3 Date:
BCCS-B	RPI SIENA UNION

Fairy Tales (D9.W1.L3) Exit Ticket

1. What is "Rapunzel" the plant?

a. type of carrot

b. type of lettuce

2. What did one character in our story have to do in order to receive the Rapunzel for his wife?

He had to

Name:	Week 38 Day 3 Date:
BCCS-B	RPI SIENA UNION

Fairy Tales (D9.W1.L3) Homework

long e

<u>The Chief's Niece</u>

The chief's niece was so sad. She was filled with grief because a thief had taken her baskets. All the thief had left was a piece of food in place of the baskets. She told		
the chief what happened. "Do not be filled with grief,		
my niece. I will collect more twigs and grass from the		
field so you can make more baskets." "Thank you," said		
the niece. 🙂 😳 😳		
① What is the meaning of the word <i>grief</i> ?		
2 What did the thief leave behind?		
③ What was the solution to the story?		



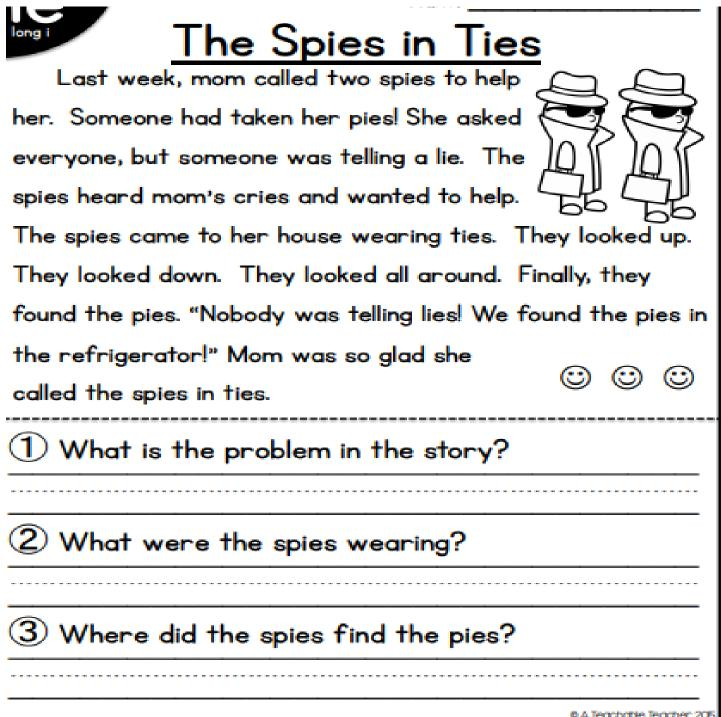
Name:	Week 38 Day 4 Date:
BCCS-B	RPI SIENA UNION

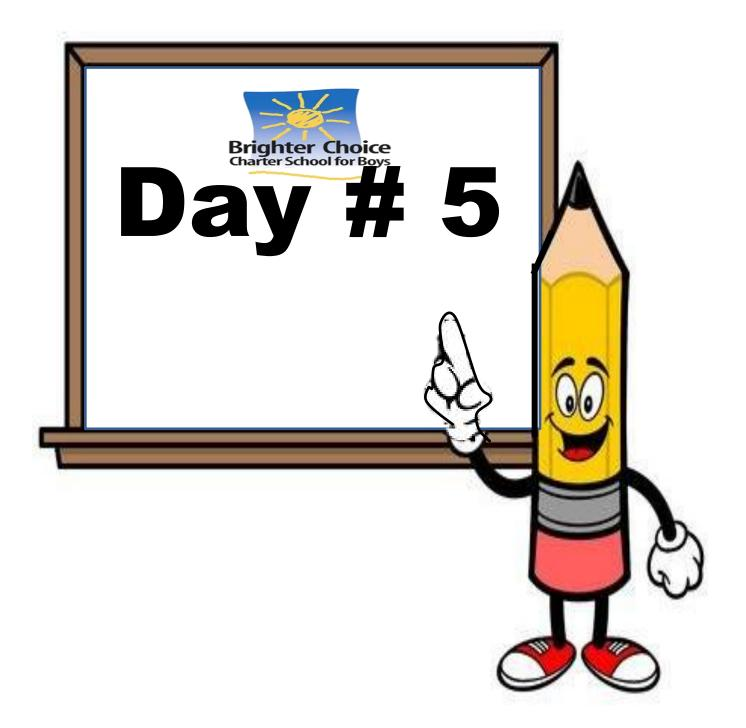
Fairy Tales (D9.W1.L4) Exit Ticket

1. What is a problem within a story?	
a. what goes wrong in a story (a challenge/obstacle)	b. setting
2. What is a solution within a story?	
a. what goes wrong in a story (a challenge/obstacle) fixed/solved	b. how the problem is
3. What was Carlos' problem in the text?	
Carlos' problem was	

Name:	_ Week 38 Day 4 Date:	
BCCS-B	RPI SIENA UNION	

Fairy Tales (D9.W1.L4) Homework

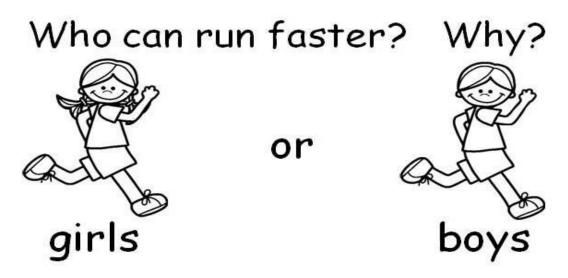




Name:	Week 38 Day 5 Date:	
BCCS-B	RPI SIENA UNION	

Fairy Tales (D9.W1.L5) Homework

Direction: Write sentences about these foods below!







1st Grade Modified ELA Remote Learning Packet

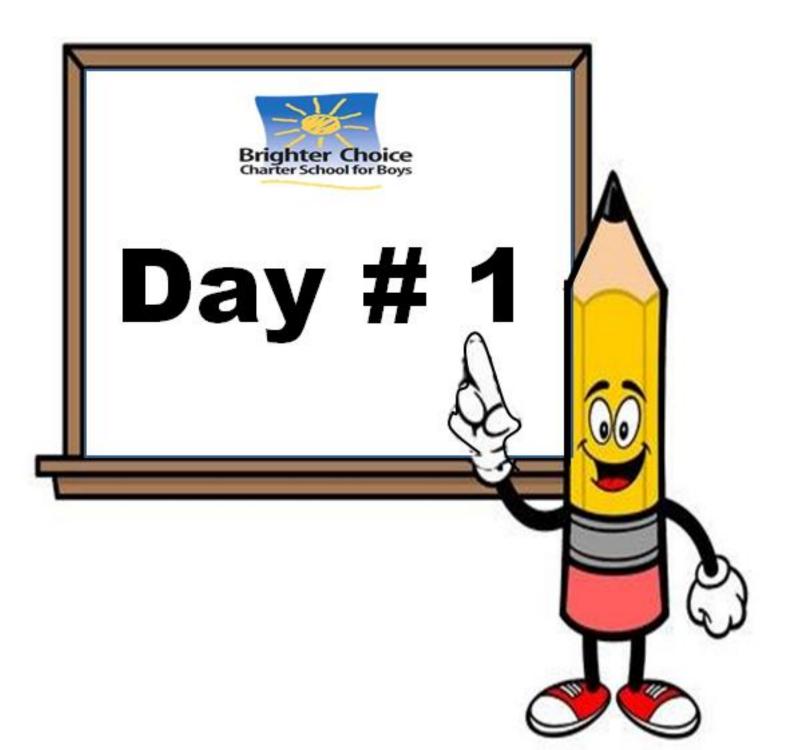


Dear Educator,

My signature is proof that I have reviewed my scholar's work and supported him to the best of my ability to complete all assignments.

(Date)

Parents please note that all academic packets are also available on our website at <u>www.brighterchoice.org</u> under the heading "Remote Learning." All academic packet assignments are mandatory and must be completed by all scholars.



Name:	Week 39 Day 1 Date:	
BCCS-B	RPI SIENA UNION	

Fairy Tales (D9.W2.L1) Exit Ticket Page 1

Directions: Answer the questions below and write responses to questions.



The main idea or big idea of a text is _____

To find the main idea or big idea you can

- 1. Read the story and look at the pictures.
- 2. Retell the character and setting.
- 3. Retell the story events in order.
- 4. Now put it all together and think about what the story is mostly about.



Directions: On the next page read the words and look at the pictures. Retell the story in order and think about what the story is mostly about.

N	am	ne:
•••	•••••	

Week 39 Day 1 Date: _____

BCCS-B

RPI SIENA UNION

Fairy Tales (D9.W2.L1) Exit Ticket Page 2

Staying Safe near Roads (Streets)



Kenny and Ray went to a park to play catch and throw a football playground. A Police Officer who worked at the park talked to them about how to be safe around the road.

The Officer said, "Be aware and careful when playing with a ball near the road!"

Kenny asked, "Sometimes the ball bounces or rolls, should I go run and get the football?"

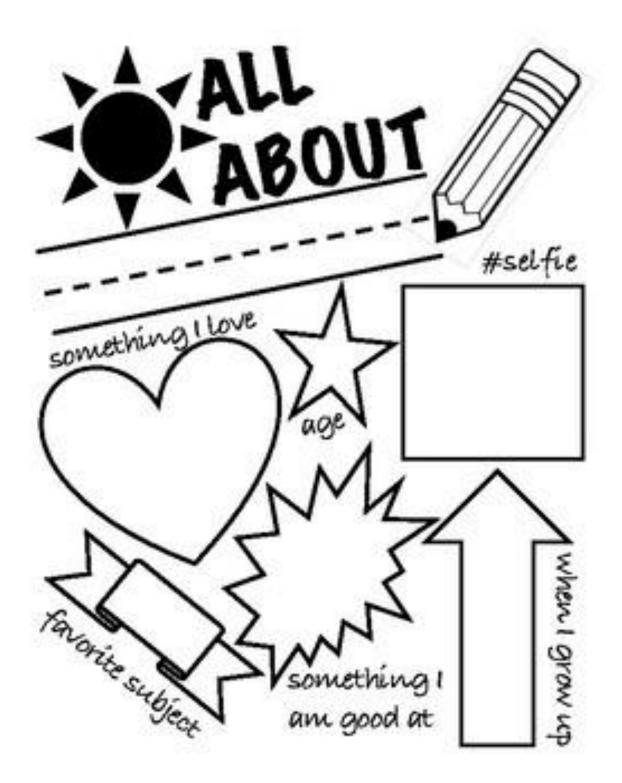
The Police Officer said, "No! Never run after any ball that goes into the road or street. Don't worry if the ball pops, you can always get another."

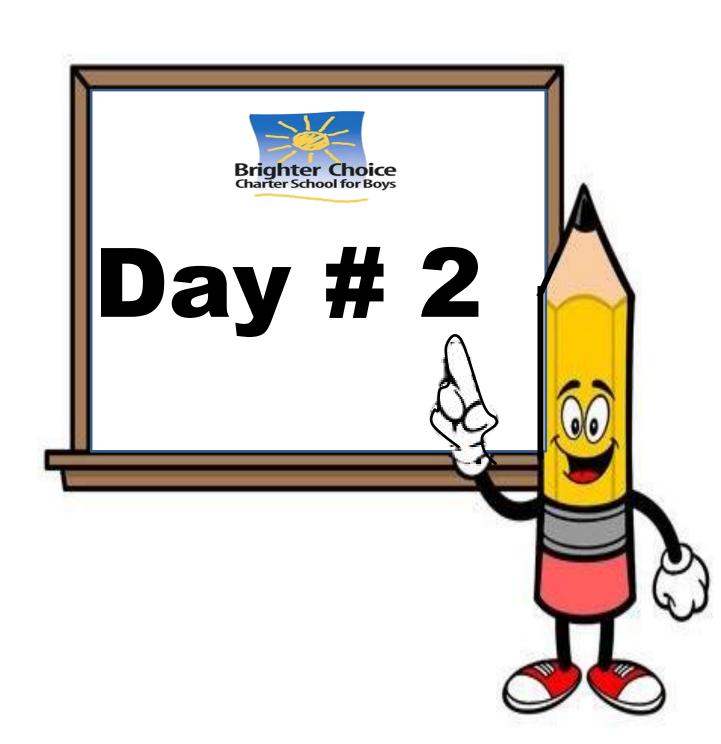
The Police Officer explained that drivers will have a hard time seeing you and won't have enough time to stop. The safest thing you can do when playing catch outside near the road is never chase any ball in the road or street.

1) Who are the characters in the story?
_The characters are
2) What is the setting of the story?
The setting is
3) What is the main or BIG idea in the story?
The main idea is
4) Why do kids need to be safe near roads or streets?
Kids need to be safe

Name:	Week 39 Day 1 Date:
BCCS-B	RPI SIENA UNION

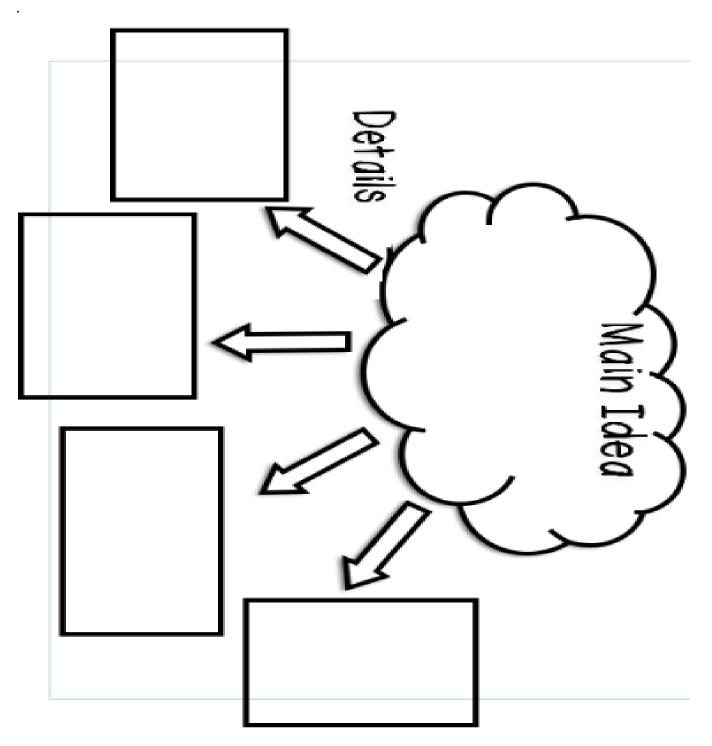
Fairy Tales (D9.W2.L1) Homework





Name:	_ Week 39 Day 2 Date:	
BCCS-B	RPI SIENA UNION	





Name:	Week 39 Day 2 Date:	
BCCS-B	RPI SIENA UNION	

Fairy Tales (D9.W1.L2) Homework

<u>Joe Drove</u>

Joe left his home and drove to

school. On the way, he saw a cone

zone. He could smell smoke with his nose. Joe could see a hole. It looked like the road broke! He drove around the rope. "I hope they can fix it!" said Joe. Joe kept driving to school. After school, he drove home alone.

 ${f 1}$ What was the problem in the story?

2) Where was Joe going?

3 What did Joe smell?



Name:	Week 39 Day 3 Date:	
BCCS-B	RPI SIENA UNION	

Fairy Tales (D9.W1.L3) Exit Ticket

1) What the story is mostly about is called the

Main or BIG Idea Details

2) Thinking about the ______ helps us figure out the main idea.

Story events Main Idea

3) The ______ is where and when the story takes place.

Characters Setting

Part Two: Listening Comprehension (4 points)

Reading A to Z: Celebrating Food and Family: Level H

<u>Directions:</u> A-Z: <u>Celebrating Food and Family</u> Listen to the title and the story events, and then think about the main idea. Circle the choice that best answers the question.

4) What is the story mostly about?

- a) Milk and Food
- b) Goats
- c) Trees and flowers.

5) What is the main idea of this story?

- a) Goats make milk.
- b) Goats are great for many reasons.
- c) Goats like to be outside.

Name: _	 	
BCCS-B		

Week 39 Day 3 Date: _____

RPI SIENA UNION

Fairy Tales (D9.W1.L3) Homework

<u>The Toad</u>

There once was a toad on a boat.

He wanted to see if he could float.



He said, "One, two, three," and then he jumped in. Whoa, the toad was soaked! He swam and swam but he did not float! He kicked and kicked and went back to the boat. He sat on the edge and he went, "Croak, croak!"

 ${f 1}$ At the beginning, where was the toad?

) What did the toad want to know?

3) What did the toad do at the end?



Name:	Week 39 Day 4 Date:
BCCS-B	RPI SIENA UNION

Fairy Tales (D9.W1.L4) Exit Ticket

1) What the story is mostly about is called the

Main or BIG Idea Details

2) Thinking about the ______ helps us figure out the main idea.

Story events Main Idea

3) The ______ is where and when the story takes place.

Characters Setting

Part Two: Listening Comprehension (4 points)

Reading A to Z: <u>Bats Day and Night</u> Level D

<u>Directions:</u> A-Z: <u>Bats Day and Night</u>. Listen to the title and the story events, and then think about the main idea. Circle the choice that best answers the question.

4) What is the story mostly about?

- d) food
- e) Bats
- f) Flying

5) What is the main idea of this story?

- d) Facts about Bats
- e) Funny Facts about Bats
- f) No facts

Name:	Week 39 Day 4 Date:
BCCS-B	RPI SIENA UNION

Fairy Tales (D9.W1.L4) Homework

<u>The Bud</u>

Tim had a bud. He did not know how to make it grow. His mom said, "Give it water and sun." Tim put the plant in the window. He gave it water every day. It was slow, but it started to grow! The flower was yellow. Tim was so happy. He showed his friends. "Now I know how to make a bud grow!"

 ${f 1}$ What problem did Tim have?

long o

2) What did the bud need to grow?

 ${f 3}$ How did Tim feel at the end?

b. A. Weissenko solitiko. Weissenko ose ?




Name:	Week 39 Day 5 Date:
BCCS-B	RPI SIENA UNION


Fairy Tales (D9.W1.L5) Homework

Name		
Lemonade Stand		
It was a hot, hot day. Sara and Blake wanted to set up a stand to sell lemonade. They made lemonade by mixing water, lemons, and sugar. Next, they set up a table and put out cups. After that, they made a big sign. Sara and Blake sold it for fifty cents a cup. Lots of people came to buy their drinks. At the end of the day, Sara and Blake had made twenty dollars! <u>1. How do Sara and Blake make the lemonade?</u>		
2. How much money do Sara and Blake make?		
 3. Sequence the events. Write 1, 2, 3, 4, 5. They made a sign. They made the lemonade. They set up a table and put out cups. They made twenty dollars. Lots of people bought the lemonade. 		





1st Grade Modified ELA Remote Learning Packet




Dear Educator,

My signature is proof that I have reviewed my scholar's work and supported him to the best of my ability to complete all assignments.

(Parent Signature)	
--------------------	--

(Date)

Parents please note that all academic packets are also available on our website at <u>www.brighterchoice.org</u> under the heading "Remote Learning." All academic packet assignments are mandatory and must be completed by all scholars.



Name:	Week 40 Day 1 Date:
BCCS-B	RPI SIENA UNION

Poetry (W1.L1) Exit Ticket

1. Name one type of Poetry. Write your own poem using that style.

One type of poetry is______


_.

 Name:
 Week 40 Day 1 Date:

 BCCS-B
 RPI SIENA UNION

Poetry (W1.L1) Homework


Directions: Write an acrostic poem about Summer.





Name:	Week 40 Day 2 Date:
BCCS-B	RPI SIENA UNION

Poetry (W1.L2) Classwork





Name: ______ Week 40 Day 2 Date: _____

BCCS-B

RPI SIENA UNION

Poetry (W1.L2) Exit Ticket





Name:	Week 40 Day 2 Date:
BCCS-B	RPI SIENA UNION

Poetry (W1.L2) Homework

<u>The Cute Pet</u>

In June, Luke got a cute pet. His pet is a mule! The mule's name

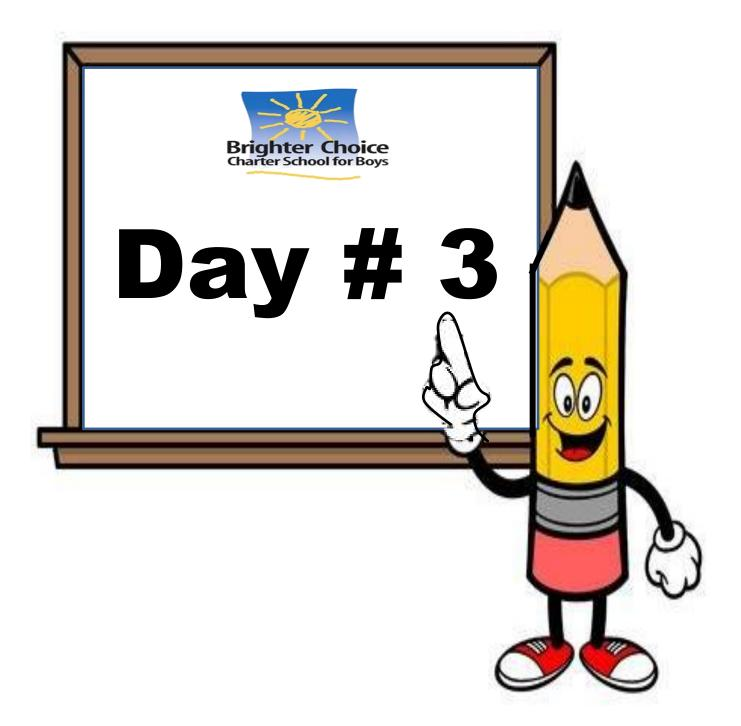
is Dude. Sometimes Dude can be

rude. Luke had to show him the rules. When Dude is good, Luke plays him a tune on his flute. Dude also gets ice cubes when he is good. Luke is so lucky to have a cute pet!

1) When did Luke get a pet?

2 What problem did Luke have with Dude?

3 What does the author think about Luke?



Name: ______ Week 40 Day 3 Date: ______

BCCS-B

RPI SIENA UNION

Poetry (W1.L3) Classwork

Limerick

A limerick is a short, rhyming, funny poem with a bouncy rythym. Limericks are five lines long. Lines 1, 2, and 5 rhyme. Lines 3 and 4 rhyme. This is a rhyme scheme known as AABBA.

Ex:

There was a young lady named Pat. Who carried around her black cat. The cat would meow. Then moo like a cow. And people would say, "What was that?"

Directions: Complete each limerick with words that rhyme following the AABBA rhyme scheme.

There was a small child named Who liked to play ball in the He'd play with the He'd jump, run, and At night he would rest and then
My favorite animal's the I like it because it can I wish I could have It would be so much
But my mom no way it's too

Name: _____

BCCS-B

Week 40 Day 3 Date:

RPI SIENA UNION

Poetry (W1.L3) Exit Ticket

My Limerick

A **limerick** is a short, rhyming, funny poem with a bouncy rythym. Limericks are five lines long. Lines 1, 2, and 5 rhyme. Lines 3 and 4 rhyme. This is a rhyme scheme known as AABBA.

Ex:

There was a young lady named Pat. Who carried around her black cat. The cat would meow. Then moo like a cow. And people would say, "What was that?"

Directions: Think about words that rhyme that you might use in your AABBA rhyme scheme limerick. Choose 5 to use in your poem.

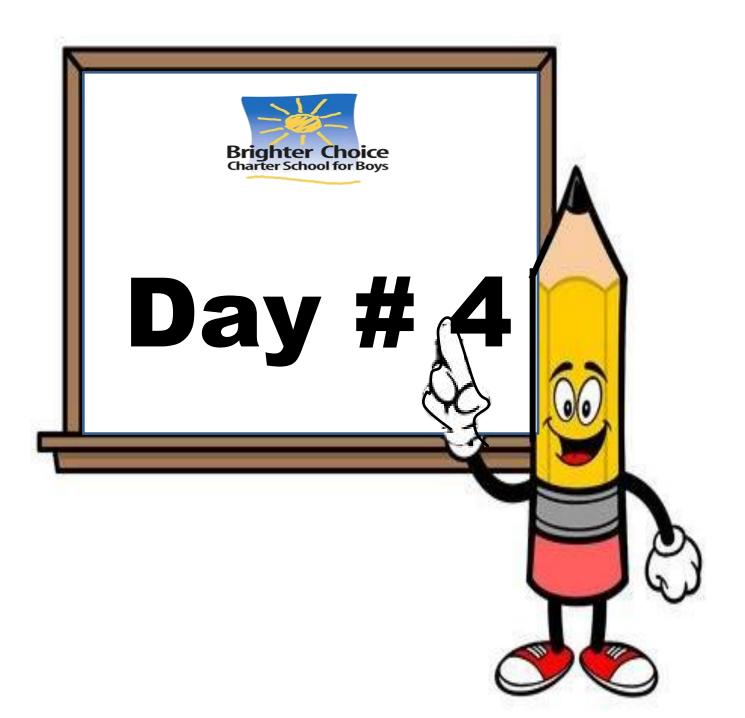
Rhyming word	s I might use in r	my limerick:	
	A Words		B Words
	<u>.</u>		
	<u>. 3</u>		
		My Limerick	
		Wy Limerick	

Name:	Week 40 Day 3 Date:
BCCS-B	RPI SIENA UNION

Poetry (W1.L3) Homework

The Clue Eww! A blue tissue was stuck on Sam's shoe. Why was it stuck? He could not get it off. He went looking for a clue. He looked up. He looked down. He looked all around. Finally, he saw a clue. Sam had walked on glue! It's true! Who is looking for a clue? What was stuck to Sam's shoe?

3 Why was it stuck?



Wr	Poetry (W1.L4) Classwork
BCCS-B	RPI SIENA UNION
Name:	Week 40 Day 4 Date:

Haiku poetry is a form of poetry that does not have rhyme. The traditional Japanese form of poetry has 3 lines.

The first and last lines have 5 syllables, and the middle line has 7 syllables.

Example

Poem Pattern

Snowflakes all around Falling from the big, blue sky Melting on my tongue

- 5 syllables
- 7 syllables
- 5 syllables

Directions: Write your own Haiku poem. Give it a title and illustrate it.

 	Title		-2
 	Title		es.
		The	R

N	2	m	Δ	•
1 1	a		c	•

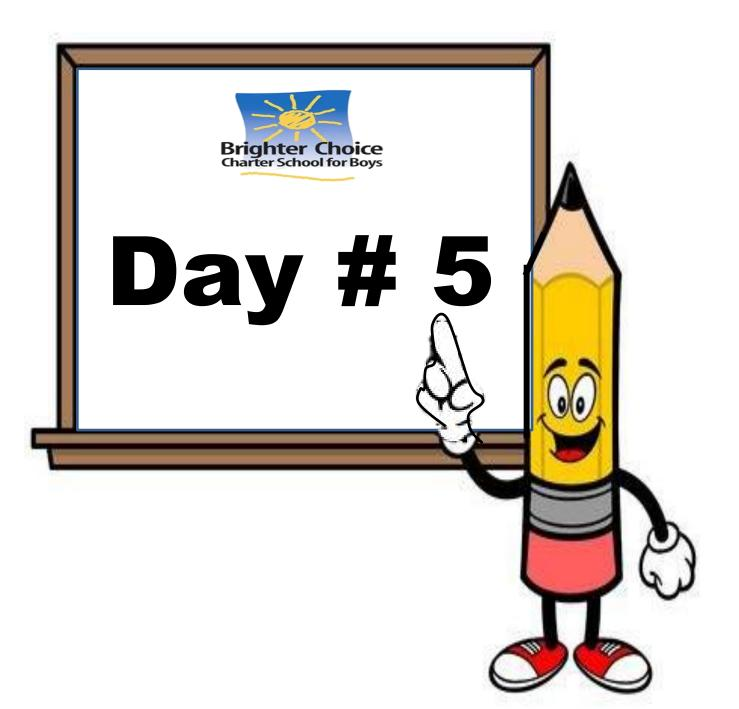
______ Week 40 Day 4 Date: ______

BCCS-B

RPI SIENA UNION

Poetry (W1.L4) Exit Ticket

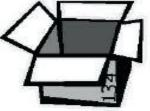
	My Haiku Poem author: Date:	
-		



Name:	Week 40 Day 5 Date:
BCCS-B	RPI SIENA UNION

Fairy Tales (D9.W1.L5) Homework

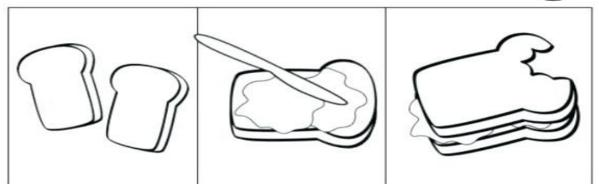
I was walking down the street when I saw a small wooden box by the road. Suddenly, I heard a voice say, "Help! Let me out of here!" To my surprise, the voice was coming from the box.



Name:	Week 40 Day 5 Date:
BCCS-B	RPI SIENA UNION

Fairy Tales (D9.W1.L5) Homework

Narrative Writing



How to make a peanut butter and jelly sandwich

First	 	 	 	
Then		 	 	
Last	 	 	 	