

Na	ame			



# 1<sup>st</sup> Grade Modified Math Remote Learning Packet Week 38







Dear Educator,

My signature is proof that I have reviewed my scholar's work and supported him to the best of my ability to complete all assignments.

(Parent Signature)	(Date)

Parents please note that all academic packets are also available on our website at <a href="www.brighterchoice.org">www.brighterchoice.org</a> under the heading "Remote Learning." All academic packet assignments are mandatory and must be completed by all scholars.



Name: \_\_\_\_\_\_BCCS-B

Week 38 Day 1 Date: \_\_\_\_\_ RPI SIENA UNION

Fluency

Complete the addition sentences.

3+2=	2+8=	8+5=
5+3=	8+9=	5+5=
5+7=	3+1=	1+1=
3+3=	9+5=	3+4=
6+2=	4+2=	8+1=
2+1=	2+2=	7+4=
6+6=	6+7=	5+4=
8+3=	6+3=	2+7=

BCCS-B

#### Problem Set 1

1. Match the clocks that show the same time.

a.



b.



C.



d.










2. Put the hour hand on this clock so that the clock reads 3 o'clock.



Name:	Week 38 Day 1 Date:		
BCCS-B	RPI SIENA UNION		

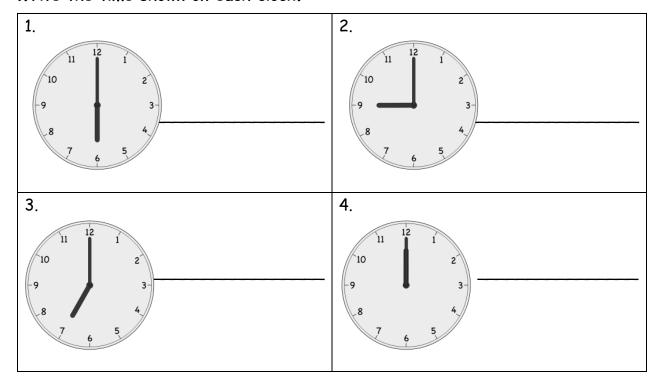
## Problem Set 2

## 3. Write the time shown on each clock.



Name:	Week 38 Day 1 Date:		
BCCS-B	RPI SIENA UNION		
Exit Ticket			

## Write the time shown on each clock.



Name: \_ BCCS-B

Week 38 Day 1 Date: \_\_\_\_\_ RPI SIENA UNION

Homework

Match the clock to the correct time.





4 o'clock



b.



7 o'clock





11 o'clock





10 o'clock






3 o'clock





2 o'clock





Name: \_\_\_\_\_

Week 38 Day 2 Date: \_\_\_\_\_ RPI SIENA UNION

BCCS-B

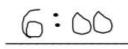
Fluency

Add the correct hour hand and write the time on the line.

a.



6 o'clock



Ь.



9 o'clock

C.



12 o'clock

\_\_\_\_

d.



7 o'clock

e.



1 o'clock

\_\_\_\_

Name:	
-------	--

Week 38 Day 2 Date: \_\_\_\_\_ RPI SIENA UNION

BCCS-B

Problem Set 1

Match the clock to the time.













Draw the minute hand so the clock shows the time written above it.

a. 7 o'clock



d. 1:30



b. 8 o'clock



e. 2:30



c. 7:30



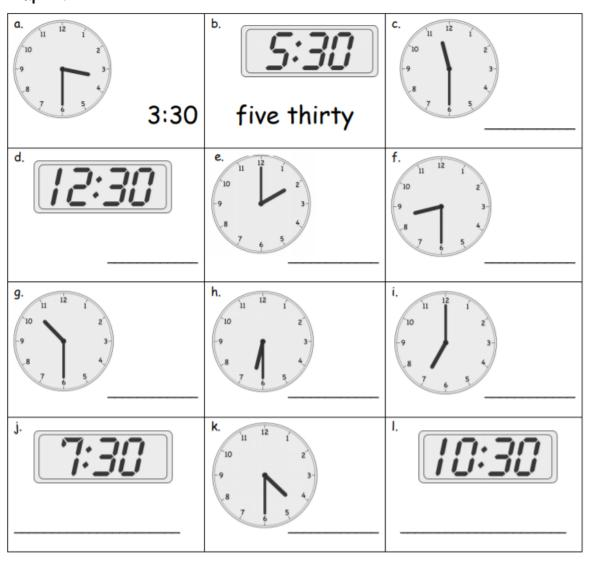
f. 2 o'clock



Name:	Week 38 Day 2 Date:		
BCCS-B	RPI SIENA UNION		

## Problem Set 2


Write the time shown on each clock. Complete problems like the first two examples.



Name:	Week 38 Day 2 Date:		
RCCS-R	RPT STENIA UNITONI		

#### Exit Ticket

Draw the minute hand so the clock shows the time written above it.





Write the correct time on the line.




## BCCS-B

## Homework Circle the correct clock.

Half past 2 o'clock
 a.







2. Half past 10 o'clock







3. 6 o'clock

0








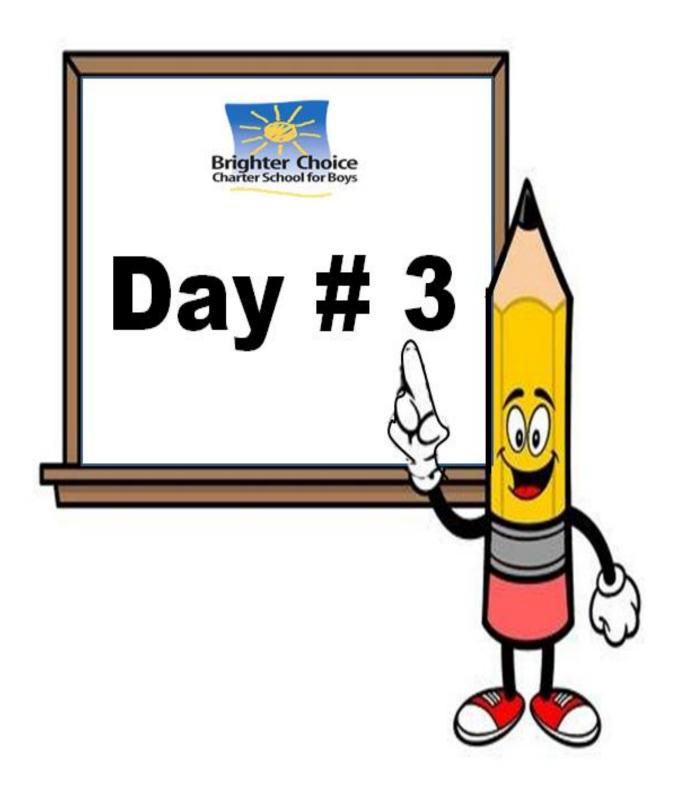
4. Half past 8 o'clock

a.









Name: \_\_\_\_\_

Week 38 Day 3 Date: \_\_\_\_\_\_RPI SIENA UNION

BCCS-B

Fluency

Wait for the teacher to say GO! Finish as many problems as you can.


Name: \_\_\_\_\_

Week 38 Day 3 Date: \_\_\_\_\_\_RPI SIENA UNION

BCCS-B

## Problem Set 1

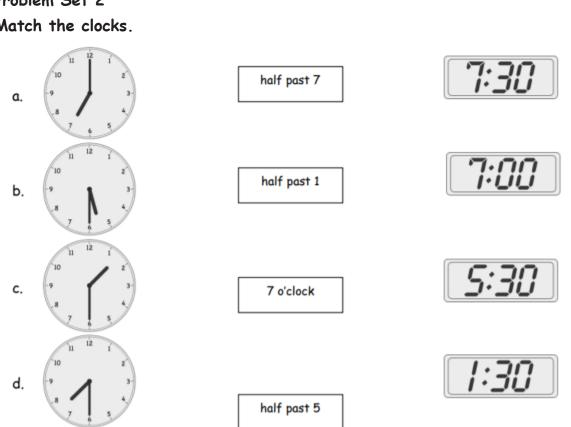
Fill in the blanks.



Name: \_\_\_\_\_ Week 38 Day 3 Date: \_\_\_\_\_ BCCS-B RPI SIENA UNION

## Problem Set 2

Match the clocks.



Name:	
BCCS-B	

Week 38 Day 3 Date: \_\_\_\_\_\_ RPI SIENA UNION

## Exit Ticket

## Draw the minute and hour hands on the clocks

1.



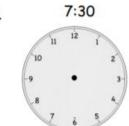
2.



3.



4.

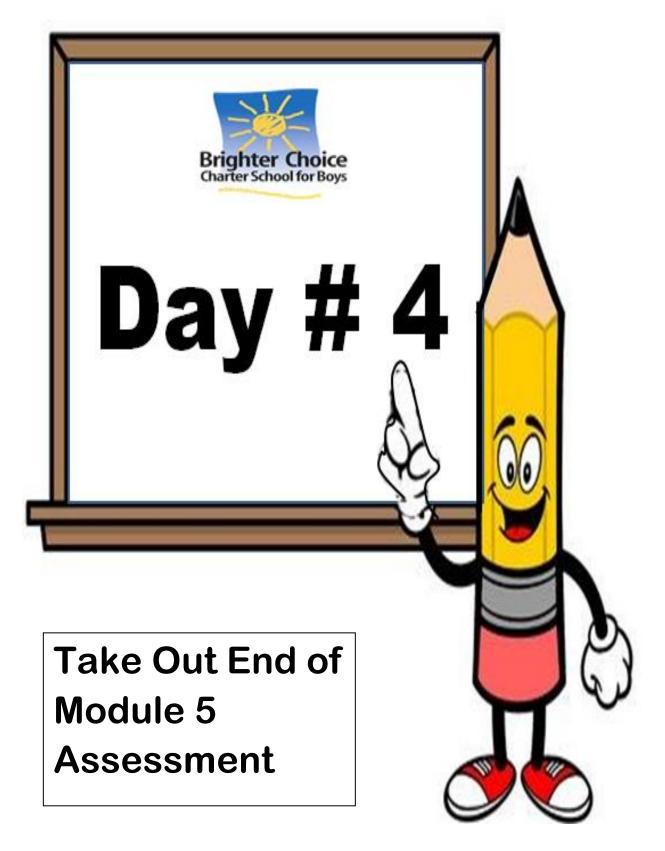


Name:	Week 38 Day 3 Date:		
BCCS-B	RPI SIENA UNION		

## Homework

Write the time shown on the clock, or draw the missing hand(s) on the clock.

	<u> </u>
1. 10 o'clock	2. 11 12 1 half past 10 o'clock
3. 11 12 1 2 8 o'clock	4. 11 12 1 2 9 3 3 4 7 6 5 5
5. 10 2 3 o'clock 8 7 6 5	6. half past 3 o'clock
7, 11 12 1 2 3 - 8 4 7 6 5	8. 11 12 1 half past 6 o'clock
9. 11 12 1 2 1 12 1 2 1 12 1 2 1 12 1 12	10. 10 2 4 o'clock



Name: \_ BCCS-B Week 38 Day 4 Date: \_\_\_ RPI SIENA UNION

Homework

Complete the addition facts.

$$50 + = 7$$



Name:	Week	38 Day 5	Date:
BCCS-B	RPI	SIENA	UNION
Homework			

Follow the directions below to color and count the shapes.

	Base Te	n Blocks
		2)
- + -	=	+ =
3)	5	
+ -	=	+ =
5)		
- + -	=	+ =
7)		
- + -	=	+ =



Na	ame			



# 1<sup>st</sup> Grade Modified Math Remote Learning Packet Week 39








Dear Educator,

My signature is proof that I have reviewed my scholar's work and supported him to the best of my ability to complete all assignments.

(Parent Signature)	(Date)

Parents please note that all academic packets are also available on our website at <a href="www.brighterchoice.org">www.brighterchoice.org</a> under the heading "Remote Learning." All academic packet assignments are mandatory and must be completed by all scholars.



Week 39 Day 1 Date: \_\_\_\_\_ RPI SIENA UNION

Practice

Add the two digit numbers together.

1 4	2 6	353	2 1	2 9
	+ 1 0	+ 5	+ 1 8	+ 1 0
1 4	[2 0  +2 0	1 6	[2 2  + 1 7	[1 5  + 1 3
(3(Ō)	[2 3	1 8	[1 7	1 4
+ 1 O	+ 1 4		+ 1 2	+ 1 5
25	4.0	10	[2 4	[2][7]
+14	+ 0	+ 9	+ 1 3	+ 1 2

Name:	Week 39 Day 1 Date:				
BCCS-B	RPI SIENA UNION				

## Practice

Practice			
Add the two digit num  18 +21	mbers together.  31 +16	10 +38	49 +30
67	28	12	62
+32	+50	+12	+23
34	80	17	65
+44	+ 11	+ 32	+30
23	41	72	15
+23	+17	+ 13	+34

Name: \_\_\_\_\_


Week 39 Day 1 Date: \_\_\_\_\_ RPI SIENA UNION

BCCS-B

Homework

Add the two digit numbers.

43 + 24 =	65 + 12 =
36 + 33 =	45 + 30 =
28 + 5l =	52 + 14 =



Name:	Week 39 Day 2 Date:				
BCCS-B	RPI SIFNA UNION				

## Practice

Add the two numbers together.

2	2	3	+ 4	4	1	1	7
+ 2	+ 3	+ 2	+ 4	+ 2	+ 2	+ 9	+ 1
3 + 1	4 + 2	+ 6	3 + 2	1 + 8	0 + 0	2 + 2	5 + 1
2 + 3	+ 7	+ 4	1 + 5	8 + 1	+ 2	+ 3	+ 1
2 + 4	0 + 5	2 + 2	6 + 1	9 + 1	2 + 3	0 + 9	+ 1
1 + 8	3 + 2	9 + 1	2 + 4	+ 1	2 + 2	1 + 9	+ 2
1 + 7	2 + 3	+ 1	1 + 4	2 + 1	3 + 2	4 + 2	+ 0
0+10	2 + 2	2 + 4	6	2 + 3	0 + 3	3 + 2	9 + 0

Name: \_\_\_\_\_

Week 39 Day 2 Date: \_\_\_\_\_ RPI SIENA UNION

BCCS-B

Practice

Add the numbers together.

-	-	-	~
	1	1	3
	_	•	•

# add 3

## add 3

Name:	Week 39 Day 2 Date:
BCCS-B	RPI SIENA UNION

Homework


							UE et thr			aze.
4 +3	3 +5	 +	0 +7	3 +4	+3 +3	6 +1	7 +0	3 +7	+3	ਤ ਤ +
2 +5	+ 0	P+	5 +2	2 +2	3 +0	1 +7	β +	0 +5	7 +3	2 +8
0 +7	6 +4	8 +2	+6	4 +6	~ ~	2 +6	0 +7	5 +2	3 +4	1 +6
6 +1	4 +3	7 +0	3 +4	5 +5	2 +0	3 +2	7 +3	4 +-	2 +0	5 +2
5 +4	8 +0	3 +3	0 +5	2 +3	4 +2		0 +2	6 +2	0 +5	7+0
0 P+	3 +7	2 +5	6	5 +2	۲ +0	2 +2	4 +3	 +6	6 +1	2 +5
5 +3	7 +2	3 +4	2 +8	4 +3		3 +0	2 +5	3 +3	0 P+	6 +4
+6	2 +5	4 +3	3	0	5 +2	7	3	8 +0	+	3+2
6+1	0+2	4 +4	0 P+	5 +5	7 +2	4 +1	3 +6	4 +2	3 +5	6+2
7	5 +2	0 +7	4	3+4	2	5	3	7	1	4



Name:	Week 39 Day 3 Date:
BCCS-B	RPI SIENA UNION

Practice

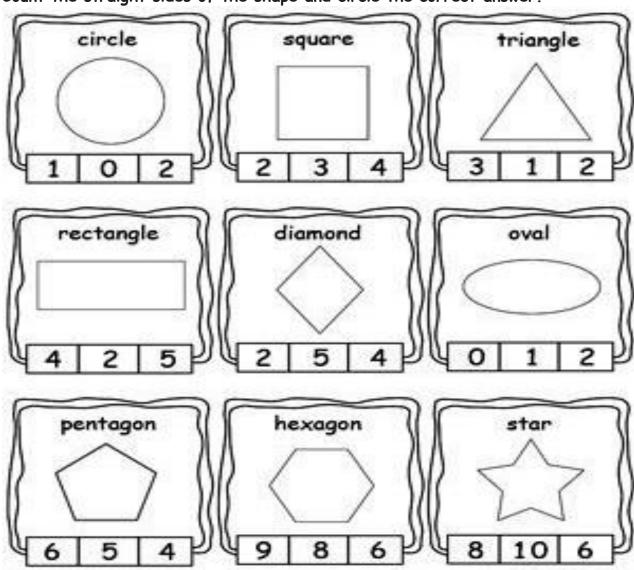
## **Shapes Graph**



Name:	Week 39 Day 3 Date:
BCCS-B	RPI SIENA UNION

Practice

Count the straight sides of the shape and circle the correct answer.



Name:	Week 39 Day 3 Date:
BCCS-B	RPI SIENA UNION

Homework

	Shape ,	Write the correct numbers			
		Foces	Sides	Corners	
	Cube				
	Sphere				
	Cylinder				
	Rectangular Prism				



Week 39 Day 4 Date: \_\_\_\_\_ RPI SIENA UNION

Practice

Solve the subtraction facts.

## Subtraction

Name:	
DCCS_E	2

Week 39 Day 4 Date: \_\_\_\_\_ RPI SIENA UNION

Practice

5 -4	8 -6 -1	3 -1	7 -5
4-3	10 4 -1	5 -3	2 -1
3 -2	5 9 -7	8 -4	4-4
7-3	3 4 -2	5 -1	7-2

Week 39 Day 4 Date: \_\_\_\_\_ RPI SIENA UNION


Homework

Subtraction. Use the	color key.	( = 6 ( = 7 ( = 8
12-6	9-2	8 - 2
16 - 7	13 - 4	18 - 9
16 - 10	20 - 14	11 - 3
14 - 7	19 - 11	20 - 14



Name:	Week 39 Day 5 Date:
BCCS-B	RPI SIENA UNION

Count the apples and put the answer in a place value chart.





N	lame			
IV	ann			



# 1<sup>st</sup> Grade Modified Math Remote Learning Packet Week 40








Dear Educator,

My signature is proof that I have reviewed my scholar's work and supported him to the best of my ability to complete all assignments.


(Parent Signature)	(Date)

Parents please note that all academic packets are also available on our website at <a href="www.brighterchoice.org">www.brighterchoice.org</a> under the heading "Remote Learning." All academic packet assignments are mandatory and must be completed by all scholars.



Name:	Week 40 Day 1 Date:
BCCS-B	RPI SIENA UNION

Add the two digit numbers together.



Week 40 Day 1 Date: \_\_\_\_\_ RPI SIENA UNION

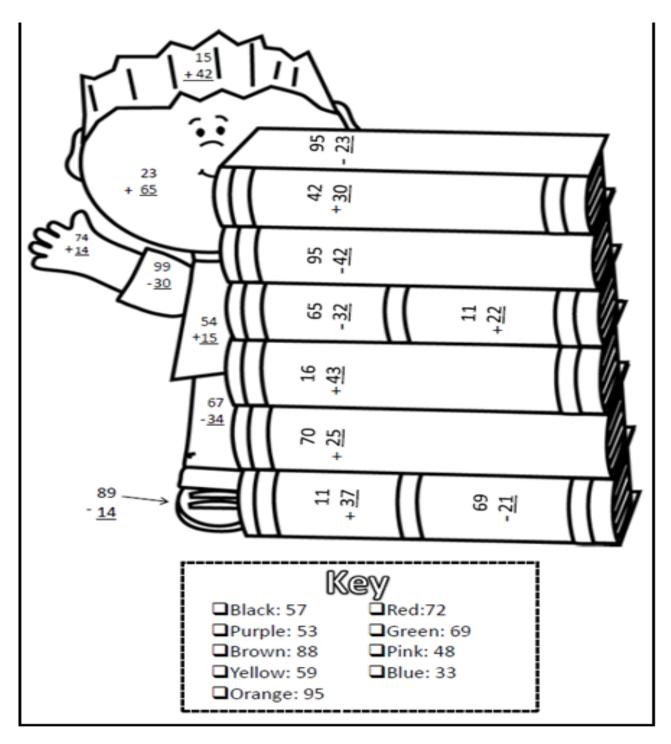
Practice


Add the two digit numbers together.

_	TARKA			
14 + 2 2	22	₹ 6 6 + 10	45 +23	36 + 12
64	31	71	15	41
+10	+53	+10	+62	+53
81	53	28	74	19
+10	+ 12	+ 61	+10	+10
+		D-0		

Name:	Week 40 Day 1 Date:
BCCS-B	RPI SIENA UNION

Add the two digit numbers.





Week 40 Day 2 Date: \_\_\_\_\_ RPI SIENA UNION

#### Practice

#### Add the two numbers together.

+	4	+	6 3	+	3 7	+	0	+	8	+	7 <u>1</u>	+	3 <u>4</u>	+	2 1	+	2 7	+	9
+	8	+	4	+	1 5	+	3	+	5 8	+	7 9	+	5 2	+	3	+	0	+	5 4
+	0 <u>1</u>	+	2 4	+	2 2	+	9	+	1 8	+	4 9	+	6	+	2 9	+	7 5	+	1
+	1 3	+	7	+	6 5	+	4	+	2 3	+	2 5	+	6	+	8	+	0	+	6 7
+	4 5	+	9	+	3	+	8	+	5	+	3 5	+	1 7	+	7	+	2 2	+	8
+	1 <u>4</u>	+	4 2	+	0 4	+	2	+	7	+	4 7	+	3	+	5 5	+	3	+	1
+	9 9	+	1 9	+	0	+	5 9	+	1	+	9	+	7 8	+	6 <u>4</u>	+	8	+	9
+	6 6	+	0 7	+	2 8	+	3	+	7 6	+	9	+	8 5	+	6	+	5	+	8 6
+	8	+	0 5	+	6	+	5 7	+	5	+	9	+	4 3	+	0 9	+	1 2	+	3
+	0	+	7	+	5 1	+	8	+	1	+	2	+	7 4	+	9	+	6 9	+	9

Week 40 Day 2 Date: \_\_\_\_\_\_RPI SIENA UNION

#### Practice

Add the numbers together.

#### ADDITION FACTS TO 20

0 1	2 3 4	5 6 7 8 9	10 11 1	2 13 14 15	16 17 18	19 20
1)	8 + 7	=	11)	7 + 10 =		
2)	11 + 3	=	12)	9 + 9 =		
3)	9 + 4	=	13)	3 + 11 =		
4)	8 + 5	=	14)	10 + 10 =		
5)	10 + 6	=	15)	7 + 9 =		
6)	11 + 3	=	16)	8 + 7 =		
7)	4 + 10	=	17)	6 + 11 =		
8)	10 + 8	=	18)	4 + 12 =		
9)	9 + 7	=	19)	8 + 10 =		
10)	8 + 8	=	20)	9+6=		

Name:	Week 40 Day 2 Date:
BCCS-B	RPI SIENA UNION

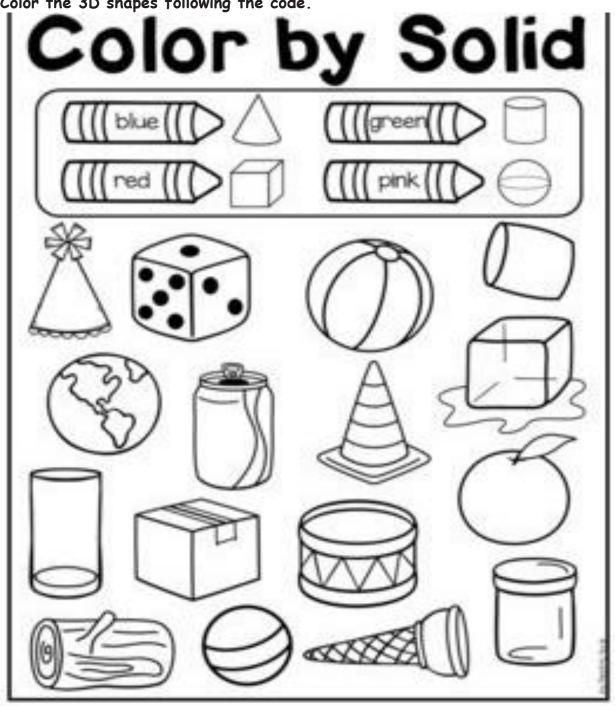
### Penguin Parade

Add or subtract. Write the pattern on the flag.



Name:	Week 40 Day 3 Date:
BCCS-B	RPT STENA UNITON

Color the 3D shapes following the code.

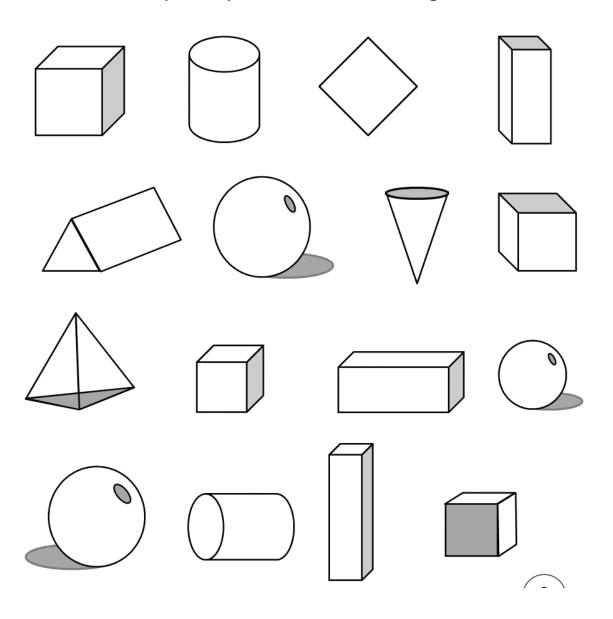


Name:	Week 40 Day 3 Date:
BCCS-B	RPI SIENA UNION

Follow the code to color the 3D shapes.

### **IDENTIFY SPHERES AND CUBES**

Shade in all the spheres yellow and all the cubes green.



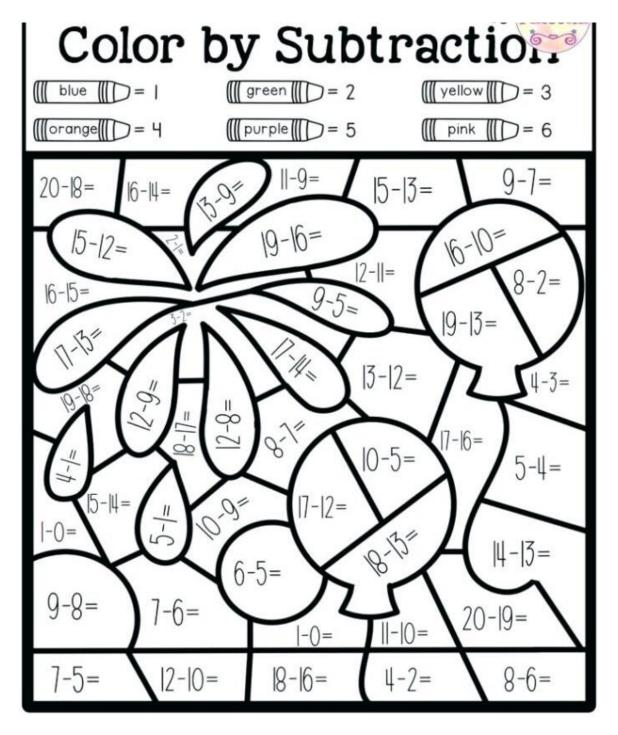
Name:	Week 40 Day 3 Date:
BCCS-B	RPI SIENA UNION

omework ok at t		t the faces, edges and	l vertices.
0000		3-D Shape	es
00000000000000000000000000000000000000			
0	Cone	Cylinder	Cube
0 Fac	es:	_ Faces:	Faces
Edg	jes:	_ Edges:	Edges:
0 Ver	tices	_ Vertices	Vertices
0	Pyramid	Rectangular Pr	tsm Sphere
_	es:	- Faces	Faces:
Edg	jes:	- Edges:	Edges
o Ver	tices	<ul> <li>Vertices:</li> </ul>	Vertices:
0 Edg 0 Ver 0 0			

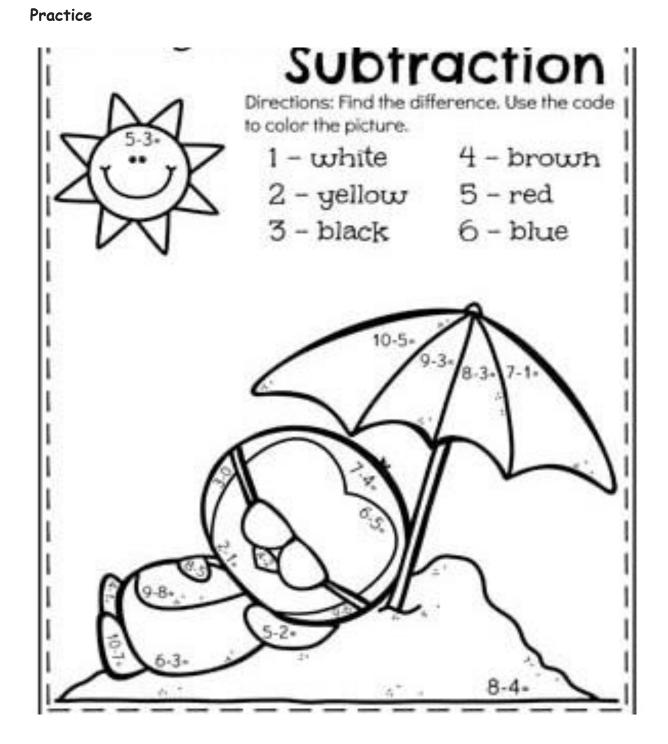


Name:	Week 40 Day 4 Date:
BCCS-B	RPI SIFNA UNION

Solve the subtraction facts and color by the code.



Name:	Week 40 Day 4 Date:
BCCS-B	RPI SIENA UNION

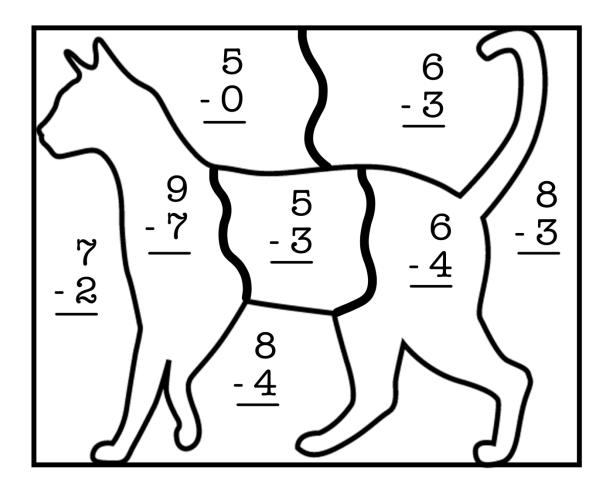


Name: _	 	 	 	
BCCS-B				

Week 40 Day 4 Date: \_\_\_\_\_ RPI SIENA UNION

# **Color By Subtraction**

Color this kitten by completing subtraction problems.
Color the space orange if the answer is 2.
Color it blue for 3, green for 4, and yellow for 5.





Name:	Week 40 Day 5 Date:		
RCCS-R	RPT STENIA UNITONI		

Solve the problem and follow the code to color in the picture.

0 = White	1 = Brown	2 = Green	3 = Yellow	4 = Orange
5 = Blue	6 = Red	7 = Grey	8 = Black	9 = Purple

