

Name	

5th Grade Modified Homework (Math) Remote Learning Packet Weeks 38-39





Dear Educator,

My signature is proof that I have reviewed my scholar's work and supported him to the best of my ability to complete all assignments.

(Parent Signature)	(Date)

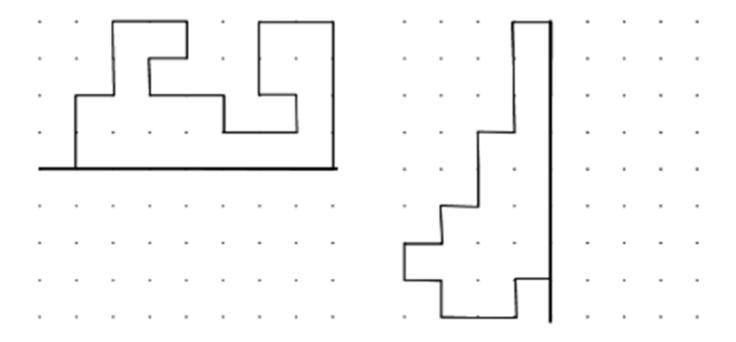
Parents please note that all academic packets are also available on our website at www.brighterchoice.org under the heading "Remote Learning." All academic packet assignments are mandatory and must be completed by all scholars.

Name:_____ Week 38 Day 1-2 Date:_____ Stanford MIT **BCCS-Boys** <u>Homework – Mod 6 End of Mod Review (2 pages)</u> 7 6 5 4 3 •.T. 2 1 0 1 2 3 5 6 7 a. What is the location of U (_____, ____) and V (_____, ____) b. Draw UV. c. Generate coordinate pairs for R and S, such that UV II to RS. R (____, ____) S (____, ____) d. Draw line RS.

e. Explain the pattern you used when generating coordinate pairs

for R and S. _____

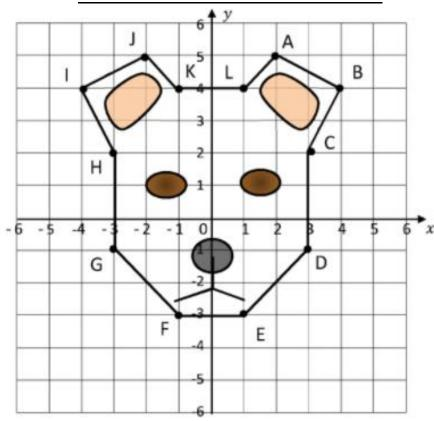
Complete the missing side of each shape.



Name:	Week 38 Day 5 Date:

BCCS-Boys Stanford MIT

Homework End of Year – Packet 1

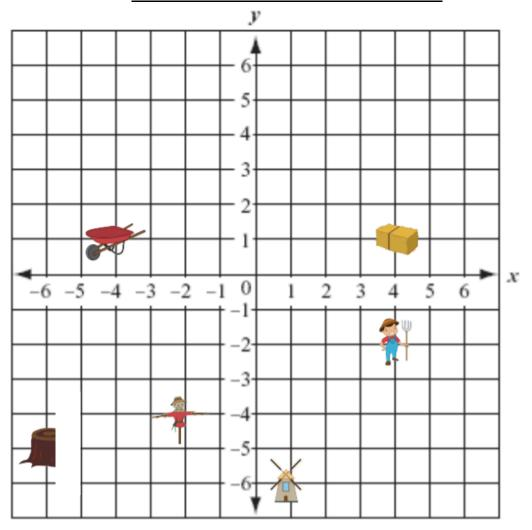


1)	Write down the coordinates
	of each point of the face.

Α	(,)	G	(,)
В	(,)	Н	(,)
С	(,)	ı	(,)
D	(,)	J	(,)
E	(,)	K	(,)
F	(,)	L	(,)

Name:	Week 39 Day 1 Date:
BCCS-Boys	Stanford MIT

<u>Homework – End of Year - Packet 2</u>



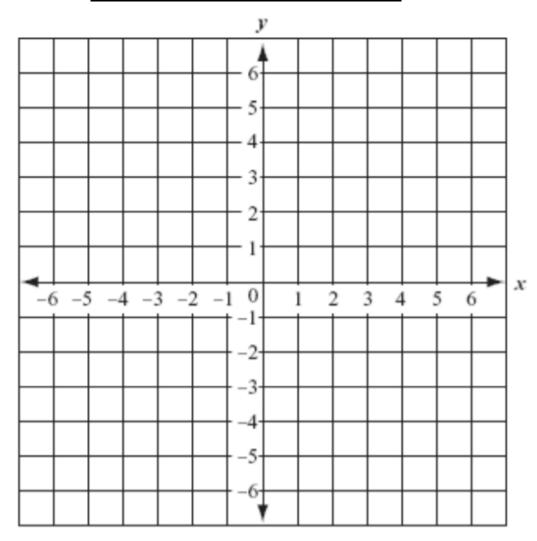
Write the ordered pair for each object:

	2. 🐐	 3.	

	 - 00	1
4.	 5.	6. 7

Name:	Week 39 Day 2 Date:
BCCS-Bovs	Stanford MIT

<u>Homework – End of Year - Packet 2</u>



Make a dot at each of the ordered pairs and then connect them to make a picture.

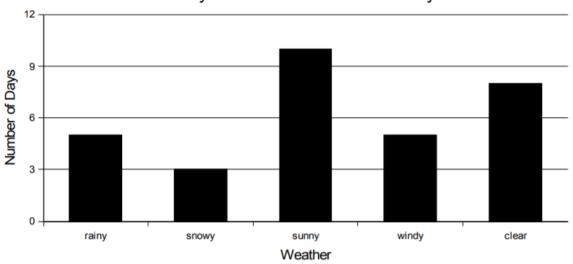
(2,-5) (-1,-4) (-2,-3) (-3,0) (-3,1) (-2,3) (-1,4) (1,5) (2,5) (1,4) (0,2) (0,0) (0,-2) (1,-4)

What did you make? ______

Name:	Week 39 Day 3 Date:
	·
BCCS-Boys	Stanford MIT

Homework - End of Year - Packet 4

January Weather in New York City



- How many rainy days were there in January in New York City?
- 1. _____
- 2. How many clear days were there?
- 2. _____
- 3. Does the scale on this graph count by 2s, 3s, 4s, or 5s?
- 3. _____
- 4. How many more sunny days than snowy days were there?
- 4. _____
- 5. How many more clear days than rainy days were there?
- 5. _____
- 6. How many days were there in January?
- 6. _____
- 7. If there were two less sunny days and two more snowy days, how many snowy days would there have been?
- 7. _____
- 8. Are there more rainy days or windy days?
- 8. _____

Name:	Week 39 Day 4 Date:	
	•	
BCCS-Boys	Stanford MIT	

Homework – End of Year - Packet 5

Michael, Emily, Jose, Jennifer, and Kevin went on a fishing trip. The pictograph below shows how many fish each caught. Use the pictograph to answer the questions.

Number of Fish Caught

Michael	arms arms arms
Emily	with the time the time the
Jose	arms arms
Jennifer	tions time time time time time
Kevin	The The

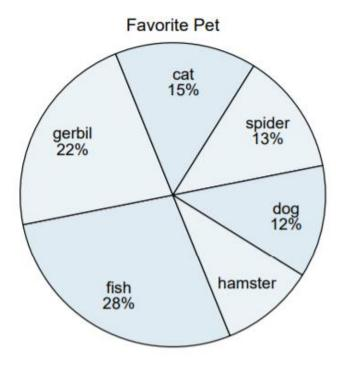
Z TO	=	6	fish
------	---	---	------

		2	
1. How many fish did Michael catch?	1.		_
2. How many fish did Emily catch?	2.		_
3. How many fish did Kevin catch?	3.		_
4. How many more fish did Emily catch than Jose?	4.		_
5. How many fish did the girls catch?	5.		_
6. How many fish did boys catch?	6.		_
7. How many more fish did the girls catch than the boys?	7.		_
8. How many fish did Jose and Kevin catch?	8.		_
9. Find the sum of the fish caught by all five people?	9.		_
10. Who caught fewer fish, Jennifer or Emily?	10.		_
11. Did Jennifer catch an odd or even number of fish?	11.		_
12. Jose said, "I caught a dozen fish!" Is he correct? Explain.	12.		_

Name:	Week 39 Day 5 Date:		
	· · · · · · · · · · · · · · · · · · ·		
BCCS-Boys	Stanford MIT		

Homework - End of Year - Packet 6

Use the graph below to solve the following questions.



Which pet did the greatest number of people like?
 Which pet did the least amount of people say was their favorite?
 What percent of people said the hamster was their favorite?
 What percent of people preferred either the cat or the hamster?

5. Which two pets did about half the people say was their favorite?

and